

TG/HOSTA(proj.4)
ORIGINAL: English
DATE: 2010-08-02

# INTERNATIONAL UNION FOR THE PROTECTION OF NEW VARIETIES OF PLANTS GENEVA

DRAFT

## **HOSTA**

UPOV Code: HOSTA

Hosta Tratt.

## **GUIDELINES**

# FOR THE CONDUCT OF TESTS

## FOR DISTINCTNESS, UNIFORMITY AND STABILITY

prepared by experts from the Netherlands

to be considered by the

Technical Working Party for Ornamental Plants and Forest Trees at its forty-third session, to be held in Cuernavaca, Morelos State, Mexico, from September 20 to 24, 2010

Alternative Names:\*

Botanical name	English	French	German	Spanish
Hosta Tratt.	Funkia, Hosta, Plantain Lily	Funkia, Hémérocalle du Japon	Funkie	Hosta

The purpose of these guidelines ("Test Guidelines") is to elaborate the principles contained in the General Introduction (document TG/1/3), and its associated TGP documents, into detailed practical guidance for the harmonized examination of distinctness, uniformity and stability (DUS) and, in particular, to identify appropriate characteristics for the examination of DUS and production of harmonized variety descriptions.

# ASSOCIATED DOCUMENTS

These Test Guidelines should be read in conjunction with the General Introduction and its associated TGP documents.

<sup>\*</sup> These names were correct at the time of the introduction of these Test Guidelines but may be revised or updated. [Readers are advised to consult the UPOV Code, which can be found on the UPOV Website (www.upov.int), for the latest information.]

# TG/HOSTA(proj.4) Hosta, 2010-08-02 - 2 -

<u>TA</u>	BLE OF CONTENTS	<u>PAGE</u>
1.	SUBJECT OF THESE TEST GUIDELINES	3
2.	MATERIAL REQUIRED	3
3.	METHOD OF EXAMINATION	3
	3.1 Number of Growing Cycles	3
	3.2 Testing Place	3
	3.3 Conditions for Conducting the Examination	3
	3.4 Test Design	4
	3.5 Additional Tests	4
4.	ASSESSMENT OF DISTINCTNESS, UNIFORMITY AND STABILITY	4
	4.1 Distinctness	4
	4.2 Uniformity	5
	4.3 Stability	5
5.	GROUPING OF VARIETIES AND ORGANIZATION OF THE GROWING TRIAL	6
6.	INTRODUCTION TO THE TABLE OF CHARACTERISTICS	6
	6.1 Categories of Characteristics	6
	6.2 States of Expression and Corresponding Notes	6
	6.3 Types of Expression	
	6.4 Example Varieties	
	6.5 Legend	
7.	TABLE OF CHARACTERISTICS/TABLEAU DES	
	CARACTERES/MERKMALSTABELLE/TABLA DE CARACTERES	
8.	EXPLANATIONS ON THE TABLE OF CHARACTERISTICS	
9.	LITERATURE	30
10.	TECHNICAL QUESTIONNAIRE	31

- 3 -

# 1. Subject of these Test Guidelines

These Test Guidelines apply to all varieties of *Hosta* Tratt.of the family *Hostaceae*.

# 2. Material Required

- 2.1 The competent authorities decide on the quantity and quality of the plant material required for testing the variety and when and where it is to be delivered. Applicants submitting material from a State other than that in which the testing takes place must ensure that all customs formalities and phytosanitary requirements are complied with.
- 2.2 The material is to be supplied in the form of two years old plants ready to flower and able to express all their characteristics in the first year of examination.
- 2.3 The minimum quantity of plant material, to be supplied by the applicant, should be:

# 20 plants

- 2.4 The plant material supplied should be visibly healthy, not lacking in vigor, nor affected by any important pest or disease.
- 2.5 The plant material should not have undergone any treatment which would affect the expression of the characteristics of the variety, unless the competent authorities allow or request such treatment. If it has been treated, full details of the treatment must be given.

# 3. Method of Examination

# 3.1 Number of Growing Cycles

The minimum duration of tests should normally be a single growing cycle.

# 3.2 Testing Place

Tests are normally conducted at one place. In the case of tests conducted at more than one place, guidance is provided in TGP/9 "Examining Distinctness".

# 3.3 Conditions for Conducting the Examination

3.3.1 The tests should be carried out under conditions ensuring satisfactory growth for the expression of the relevant characteristics of the variety and for the conduct of the examination.

# 3.3.2 Observation of color by eye

Because daylight varies, color determinations made against a color chart should be made either in a suitable cabinet providing artificial daylight or in the middle of the day in a room without direct sunlight. The spectral distribution of the illuminant for artificial daylight should conform with the CIE Standard of Preferred Daylight D 6500 and should fall within the tolerances set out in the British Standard 950, Part I. These determinations should be

- 4 -

made with the plant part placed against a white background. The color chart and version used should be specified in the variety description.

- 3.4 Test Design
- 3.4.1 Each test should be designed to result in a total of at least 20 plants.
- 3.4.2 The design of the tests should be such that plants or parts of plants may be removed for measurement or counting without prejudice to the observations which must be made up to the end of the growing cycle.
- 3.5 Additional Tests

Additional tests, for examining relevant characteristics, may be established.

- 4. Assessment of Distinctness, Uniformity and Stability
- 4.1 Distinctness
  - 4.1.1 General Recommendations

It is of particular importance for users of these Test Guidelines to consult the General Introduction prior to making decisions regarding distinctness. However, the following points are provided for elaboration or emphasis in these Test Guidelines.

# 4.1.2 Consistent Differences

The differences observed between varieties may be so clear that more than one growing cycle is not necessary. In addition, in some circumstances, the influence of the environment is not such that more than a single growing cycle is required to provide assurance that the differences observed between varieties are sufficiently consistent. One means of ensuring that a difference in a characteristic, observed in a growing trial, is sufficiently consistent is to examine the characteristic in at least two independent growing cycles.

## 4.1.3 Clear Differences

Determining whether a difference between two varieties is clear depends on many factors, and should consider, in particular, the type of expression of the characteristic being examined, i.e. whether it is expressed in a qualitative, quantitative, or pseudo-qualitative manner. Therefore, it is important that users of these Test Guidelines are familiar with the recommendations contained in the General Introduction prior to making decisions regarding distinctness.

## 4.1.4 Number of Plants / Parts of Plants to be Examined

Unless otherwise indicated, all observations for the purposes of distinctness should be made on 10 plants or parts taken from each of 10 plants, disregarding any off-type plants.

# 4.1.5 Method of Observation

The recommended method of observing the characteristic for the purposes of distinctness is indicated by the following key in the second column of the Table of Characteristics (see document TGP/9 "Examining Distinctness", Section 4 "Observation of characteristics"):

MG: single measurement of a group of plants or parts of plants

MS: measurement of a number of individual plants or parts of plants

VG: visual assessment by a single observation of a group of plants or parts of plants

VS: visual assessment by observation of individual plants or parts of plants

# Type of observation: visual (V) or measurement (M)

"Visual" observation (V) is an observation made on the basis of the expert's judgment. For the purposes of this document, "visual" observation refers to the sensory observations of the experts and, therefore, also includes smell, taste and touch. Visual observation includes observations where the expert uses reference points (e.g. diagrams, example varieties, side-by-side comparison) or non-linear charts (e.g. color charts). Measurement (M) is an objective observation against a calibrated, linear scale e.g. using a ruler, weighing scales, colorimeter, dates, counts, etc.

Type of record: for a group of plants (G) or for single, individual plants (S)

For the purposes of distinctness, observations may be recorded as a single record for a group of plants or parts of plants (G), or may be recorded as records for a number of single, individual plants or parts of plants (S). In most cases, "G" provides a single record per variety and it is not possible or necessary to apply statistical methods in a plant-by-plant analysis for the assessment of distinctness."

In cases where more than one method of observing the characteristic is indicated in the Table of Characteristics (e.g. VG/MG), guidance on selecting an appropriate method is provided in document TGP/9. Section 4.2.

# 4.2 Uniformity

- 4.2.1 It is of particular importance for users of these Test Guidelines to consult the General Introduction prior to making decisions regarding uniformity. However, the following points are provided for elaboration or emphasis in these Test Guidelines:
- 4.2.2 For the assessment of uniformity of vegetatively propagated varieties, a population standard of 1 % and an acceptance probability of at least 95 % should be applied. In the case of a sample size of 20 plants, 1 off-type is allowed.

# 4.3 Stability

4.3.1 In practice, it is not usual to perform tests of stability that produce results as certain as those of the testing of distinctness and uniformity. However, experience has demonstrated that, for many types of variety, when a variety has been shown to be uniform, it can also be considered to be stable.

- 4.3.2 Where appropriate, or in cases of doubt, stability may be tested, either by growing a further generation, or by testing a new plant stock to ensure that it exhibits the same characteristics as those shown by the previous material supplied.
- 5. <u>Grouping of Varieties and Organization of the Growing Trial</u>
- 5.1 The selection of varieties of common knowledge to be grown in the trial with the candidate varieties and the way in which these varieties are divided into groups to facilitate the assessment of distinctness are aided by the use of grouping characteristics.
- 5.2 Grouping characteristics are those in which the documented states of expression, even where produced at different locations, can be used, either individually or in combination with other such characteristics: (a) to select varieties of common knowledge that can be excluded from the growing trial used for examination of distinctness; and (b) to organize the growing trial so that similar varieties are grouped together.
- 5.3 The following have been agreed as useful grouping characteristics:
  - (a) Leaf blade: shape (characteristic 12)
  - (b) Leaf blade: color one (characteristic 15)
- 5.4 Guidance for the use of grouping characteristics, in the process of examining distinctness, is provided through the General Introduction and document TGP/9 "Examining Distinctness".
- 6. <u>Introduction to the Table of Characteristics</u>
- 6.1 Categories of Characteristics
- 6.1.1 Standard Test Guidelines Characteristics

Standard Test Guidelines characteristics are those which are approved by UPOV for examination of DUS and from which members of the Union can select those suitable for their particular circumstances.

## 6.1.2 Asterisked Characteristics

Asterisked characteristics (denoted by \*) are those included in the Test Guidelines which are important for the international harmonization of variety descriptions and should always be examined for DUS and included in the variety description by all members of the Union, except when the state of expression of a preceding characteristic or regional environmental conditions render this inappropriate.

- 6.2 States of Expression and Corresponding Notes
- 6.2.1 States of expression are given for each characteristic to define the characteristic and to harmonize descriptions. Each state of expression is allocated a corresponding numerical note for ease of recording of data and for the production and exchange of the description.

- 7 -

6.2.2 In the case of qualitative and pseudo-qualitative characteristics (see Chapter 6.3), all relevant states of expression are presented in the characteristic. However, in the case of quantitative characteristics with 5 or more states, an abbreviated scale may be used to minimize the size of the Table of Characteristics. For example, in the case of a quantitative characteristic with 9 states, the presentation of states of expression in the Test Guidelines may be abbreviated as follows:

State	Note
small	3
medium	5
large	7

However, it should be noted that all of the following 9 states of expression exist to describe varieties and should be used as appropriate:

State	Note
very small	1
very small to small	2
small	3
small to medium	4
medium	5
medium to large	6
large	7
large to very large	8
very large	9

6.2.3 Further explanation of the presentation of states of expression and notes is provided in document TGP/7 "Development of Test Guidelines".

# 6.3 Types of Expression

An explanation of the types of expression of characteristics (qualitative, quantitative and pseudo-qualitative) is provided in the General Introduction.

## 6.4 Example Varieties

Where appropriate, example varieties are provided to clarify the states of expression of each characteristic.

- 6.5 Legend
- (\*) Asterisked characteristic see Chapter 6.1.2
- QL: Qualitative characteristic see Chapter 6.3
- QN: Quantitative characteristic see Chapter 6.3
- PQ: Pseudo-qualitative characteristic see Chapter 6.3

MG, MS, VG, VS – see Chapter 4.1.5

(+) See Explanations on the Table of Characteristics in Chapter 8

### 7. <u>Table of Characteristics/Tableau des caractères/Merkmalstabelle/Tabla de caracteres</u>

		English	français	deutsch	español	Example Varieties/ Exemples/ Beispielssorten/ Variedades ejemplos	Note/ Nota
1. (*)		Plant: color of first scaly leaves					
(+)							
PQ	(a)	green					1
		purple					2
		brown					3
2. (*)		Plant: height (inflorescence excluded)					
QN	(a)	short					3
		medium					5
		tall					7
3.		Plant: diameter					
QN	(a)	very small				H. sieboldii 'Alba', Pandora's Box	1
		small					3
		medium					5
		large					7
		very large				Big Boy	9
<b>4.</b> (*)		Petiole: length					
QN	(a)	very short				Longipes f. sparsa	1
		short					3
		medium					5
		long					7
		very long				Green Acres, Flower Power, Big Boy	9

		English	français	deutsch	español	Example Varieties/ Exemples/ Beispielssorten/ Variedades ejemplos	Note/ Nota
5.		Petiole: shape in cross-section					
(+)		cross-section					
PQ	(a)	flat				H. sieboldii 'Alba', Peter Pan	1
		V-shape				H. kiyosumiensis	2
		U-shape				Red Oktober, June	3
6.		Petiole: color					
PQ	(a)	yellow					1
		yellow green					2
		light green					3
		medium green					4
		dark green					5
		blue green					6
		blue grey					7
7.		Petiole: distribution of anthocyanin coloration					
PQ	(a)	none					1
		flush					2
		spotted					3
<b>8.</b> (*)		Leaf blade: length					
QN	(a)	very short				Tardiflora	1
		short					3
		medium					5
		long					7
		very long				Big Boy	9

# TG/HOSTA(proj.4) Hosta 2010-08-02 - 10 -

		English	français	deutsch	español	Example Varieties/ Exemples/ Beispielssorten/ Variedades ejemplos	Note/ Nota
<b>9.</b> (*)		Leaf blade: width					
QN	(a)	very narrow				Tardiflora	1
		narrow					3
		medium					5
		broad					7
		very broad				Sum and Substance, Big Boy	9
10. (*)		Leaf blade: ratio length/width					
QN	(a)	moderately compressed					3
		medium					5
		moderately elongated	I				7
11.		Leaf blade: position of the broadest part					
QN	(a)	in the middle					1
		slightly towards base					2
		moderately towards base					3
		strongly towards base	2				4

-1	1	

		English	français	deutsch	español	Example Varieties/ Exemples/ Beispielssorten/ Variedades ejemplos	Note/ Nota
12. (*) (+)		Leaf blade: shape					
PQ	PQ (a)	very narrow oblong (linear)					1
		very narrow ovate (lanceolate)				Stiletto	2
		narrow ovate				Kifukurin	3
		medium ovate				Sagea	4
		broad ovate				Sum and Substance	5
		round				Albiqua Drinking Gourd	6
		narrow elliptic				Saishu Jima	7
		medium elliptic				Pineapple poll	8
		broad elliptic					9
13. (*) (+)		Leaf blade: shape of base	of				
PQ	(a)	attenuate				Saishu Jima, Sea Octopus	1
		cuneate				Hoosier Harmony	2
		truncate				H. nakainna	3
		cordate				Pacific Blue Edger, Minnie Klopping	4
14.		Leaf blade: shape of					
(+)		apex (excluding tip)	)				
PQ	(a)	acute				Otome-no-ka	1
		obtuse				Oriana	2
		rounded				Great Expectations, Tokudama Aureopulosa	3

		English	français	deutsch	español	Example Varieties/ Exemples/ Beispielssorten/ Variedades ejemplos	Note/ Nota
15 <b>.</b> (*)		Leaf blade: color 1					
PQ	` ′	RHS Colour Chart (indicate reference number)					
16.		Leaf blade: area o color 1	f				
QΝ	(a)	small					3
		medium					5
		large					7
17.		Leaf blade: distribution of color 1					
PQ	(a)	at base					1
		at centre					2
		at top					3
		at margin					4
		scattered					5
(+)		Leaf blade: shape of color 1	of				
PQ	(a)	equal					1
		flamed				June, Little Sun Spot	2
		striped				H. sieboldiana 'Thunderbolt', On stage, Spilt Milk	3
		spotted				Kiwi Forest	4
		in sectors				Pin Stripe Sister	5
		marbled				H. sieboldiana 'Northern Mist', Striptease	6
		marginated					7

		English	français	deutsch	español	Example Varieties/ Exemples/ Beispielssorten/ Variedades ejemplos	Note/ Nota
19. (*)		Leaf blade: color 2					
PQ	(a) (b)	RHS Colour Chart (indicate reference number)					
20.		Leaf blade: area of color 2					
QN	(a)	small					
		medium					
		large					
21.		Leaf blade: distribution of color 2					
PQ	(a)	at base					1
		at centre					2
		at top					3
		at margin					4
		scattered					5
22.		Leaf blade: shape of color 2	f				
(+)							
PQ	(a)	flamed				June, Little Sun Spot	1
		striped				H. sieboldiana 'Thunderbolt', On stage, Spilt Milk	2
		spotted				Kiwi Forest	3
		in sectors				Pin Stripe Sister	4
		marbled				H. sieboldiana 'Northern Mist'	5
		marginated					6

# TG/HOSTA(proj.4) Hosta 2010-08-02 - 14 -

		English	français	deutsch	español	Example Varieties/ Exemples/ Beispielssorten/ Variedades ejemplos	Note/ Nota
23. (*)		Leaf blade: color 3					
PQ	(a) (b)	RHS Colour Chart (indicate reference number)					
24.		Leaf blade: area of color 3					
QN	(a)	small					3
		medium					5
		large					7
25.		Leaf blade: distribution of color 3					
PQ	(a)	at base					1
		at centre					2
		at top					3
		at margin					4
		scattered					5
<b>26.</b> (+)		Leaf blade: shape of color 3	,				
PQ	(a)	flamed				June	1
						Little Sun Spot	
		striped				H. sieboldiana 'Thunderbolt', On stage, Spilt Milk	2
		spotted				Kiwi Forest	3
		in sectors				Pin Stripe Sister	4
		marbled				H. sieboldiana 'Northern Mist', Striptease	5
		marginated					6

		English	français	deutsch	español	Example Varieties/ Exemples/ Beispielssorten/ Variedades ejemplos	Note/ Nota
27. (*)		Leaf blade: color 4					
PQ	(a) (b)	RHS Colour Chart (indicate reference number)					
28.		Leaf blade: area of color 4					
QN	(a)	small					3
		medium					5
		large					7
29.		Leaf blade: distribution of color 4					
PQ	Q (a)	at base					1
		at centre					2
		at top					3
		at margin					4
		scattered					5
30.		Leaf blade: shape of color 4	Î				
(+)		COIOI 4					
PQ	(a)	flamed				June Little Sun Spot	1
		striped				H. sieboldiana 'Thunderbolt', On stage, Spilt Milk	2
		spotted				Kiwi Forest	3
		in sectors				Pin Stripe Sister	4
		marbled				H. sieboldiana 'Northern Mist', Striptease	5
		marginated					6

		English	français	deutsch	español	Example Varieties/ Exemples/ Beispielssorten/ Variedades ejemplos	Note/ Nota
<b>31.</b> (*)		Leaf blade: color 5					
PQ	(a) (b)	RHS Colour Chart (indicate reference number)					
32.		Leaf blade: area of color 5					
QN	(a)	small					3
		medium					5
		large					7
33.		Leaf blade: distribution of color 5					
PQ	Q (a)	at base					1
		at centre					2
		at top					3
		at margin					4
		scattered					5
34.		Leaf blade: shape of color 5	Î				
(+)		COIOI 3					
PQ	(a)	flamed				June Little Sun Spot	1
		striped				H. sieboldiana 'Thunderbolt', On stage, Spilt Milk	2
		spotted				Kiwi Forest	3
		in sectors				Pin Stripe Sister	4
		marbled				H. sieboldiana 'Northern Mist', Striptease	5
		marginated					6

		English	français	deutsch	español	Example Varieties/ Exemples/ Beispielssorten/ Variedades ejemplos	Note/ Nota
35.		Leaf blade: cross section					
		convex				big Daddy	1
QN	QN (a)	flat					2
		shallow concave					3
		deeply concave				Love Pat	4
<b>36.</b> (+)		Leaf blade: number of parallel veins					
QN	(a)	few				Sum and Substance	3
		medium					5
		many				Finlandia	7
<b>37.</b> (+)		Leaf blade: degree of bulging					
QN	(a)	absent or very weak				Peter Pan	1
		weak					3
		medium					5
		strong					7
38.		Leaf blade: degree of blistering					
(+)		or bustering					
QN	(a)	absent or weak					1
		medium				Sea Dream	2
		strong				Midas Touch	3

		English	français	deutsch	español	Example Varieties/ Exemples/ Beispielssorten/ Variedades ejemplos	Note/ Nota
<b>39.</b> (+)		Leaf blade: undulation of margin					
QN	(a)	absent or weak				Silvery Slugproof	1
		medium					2
		strong				Sparky	3
40.		Leaf blade: twisting					
QL	QL (a)	absent or weak					1
		moderate					2
		strong				Green Power	3
<b>41.</b> (+)		Inflorescence: length	1				
QN	( <b>d</b> )	short					3
		medium					5
		long					7
42.		Inflorescence: number of flowers					
QN	<b>(d)</b>	few					3
		medium					5
		many					7
43.		Inflorescence: attitude of flowers					
QN	(c)	erect					1
		horizontal					2
		drooping					3
44.		Peduncle: color					
PQ	(c)	RHS Colour Chart (indicate reference number)					

		English	français	deutsch	español	Example Varieties/ Exemples/ Beispielssorten/ Variedades ejemplos	Note/ Nota
45.		Inflorescence: presence of bract					
QL	(c)	absent					1
		present					9
46.		Bract: length					
QN	(c)	short					3
		medium					5
		long					7
47.		Bract: width					
QN	(c)	narrow					3
		medium					5
		broad					7
48.		<b>Bract: cross-section</b>					
QN	(c)	concave					1
		flat					2
		convex					3
49.		Bract: color					
PQ	(c)	RHS Colour Chart (indicate reference number)					
50.		Pedicel: length					
QN	(c)	short					3
		medium					5
		long					7
51.		Pedicel: color					
PQ	(c)	RHS Colour Chart (indicate reference number)					

		English	français	deutsch	español	Example Varieties/ Exemples/ Beispielssorten/ Variedades ejemplos	Note/ Nota
52.		Flower: type					
(+)							
QN	(c)	single					1
		semi-double					2
		double					3
53.		Perianth: length					
(+)							
QN	(c)	short					3
		medium					5
		long					7
54.		Perianth: width					
QN	(c)	narrow					3
		medium					5
		broad					7
<b>55.</b> (+)		Perianth: shape in side-view					
PQ	(c)	tubular					1
		flared					2
		funnel					3
		campanulate					4
56.		Tube: length					
QN	(c)	short					3
		medium					5
		long					7

		English	français	deutsch	español	Example Varieties/ Exemples/ Beispielssorten/ Variedades ejemplos	Note/ Nota
57.		Tube: color of outer side					
PQ	(c)	RHS Colour Chart (indicate reference number)					
58.		Corolla: length of outer lobes					
QN	(c)	short					3
		medium					5
		long					7
59. (+)		Corolla: shape of outer lobes					
PQ	(c)	very narrow ovate (lanceolate)					1
		narrow ovate					2
		medium ovate					3
		broad ovate					4
		round					5
		narrow elliptic					6
		medium elliptic					7
		broad elliptic					8
60.		Corolla: shape of apex of outer lobes					
PQ	(c)	acute					1
		obtuse					2
		rounded					3
<b>61.</b> (*)		Corolla: color of outer lobes					
PQ	(c)	RHS Colour Chart (indicate reference number)					

		English	français	deutsch	español	Example Varieties/ Exemples/ Beispielssorten/ Variedades ejemplos	Note/ Nota
62.		Corolla: length of inner lobes					
QN	(c)	short					3
		medium					5
		long					7
63.		Corolla: shape of inner lobes					
PQ	(c)	very narrow ovate (lanceolate)					1
		narrow ovate					2
		medium ovate					3
		broad ovate					4
		round					5
		narrow elliptic					6
		medium elliptic					7
		broad elliptic					8
64.		Corolla: color of inner lobes					
PQ	(c)	RHS Colour Chart (indicate reference number)					
65.		Corolla: shape of apex of inner lobes					
PQ	(c)	acute					1
		obtuse					2
		rounded					3
66.		Filament: length					
QN	(c)	short					3
		medium					5
		long					7

		English	français	deutsch	español	Example Varieties/ Exemples/ Beispielssorten/ Variedades ejemplos	Note/ Nota
67.		Filament: color					
PQ	(c)	white or whitish					1
		light green					2
		medium green					3
68.		Anther: color					
PQ	(c)	yellow					1
		yellow with purple					2
		purple					3
		brown purple					4
69.		Style: length					
QN	(c)	short					3
		medium					5
		long					7
70.		Style: color					
PQ	(c)	white or whitish					1
		light green					2
		medium green					3
71.		Style: color of stigma					
PQ	(c)	white or whitish					1
		light green					2
		medium green					3
		light yellow					4
		light purple					5
		light violet blue					6

# TG/HOSTA(proj.4) Hosta 2010-08-02 - 24 -

	English	français	deutsch	español	Example Varieties/ Exemples/ Beispielssorten/ Variedades ejemplos	Note/ Nota
72.	Pollen: color					
PQ (c)	medium yellow					1
	dark yellow					2
	yellow orange					3
	orange					4

# 8. Explanations on the Table of Characteristics

# 8.1 Explanations covering several characteristics

Characteristics containing the following key in the second column of the Table of Characteristics should be examined as indicated below:

- (a) Plant, petiole and leaf characteristics should be observed before flowering.
- (b) The order of colors should follow the RHS Colour Chart: color 1 is the color with the lowest RHS Colour Chart number; color 2 is the second lowest RHS Colour Chart number; color 3 is the third lowest..... etc.
- (c) Characteristics of the inflorescence should be observed when first flowers are opening.
- (d) Length of peduncle should be observed when all flowers are open.

Characteristics on the bract should be observed on the bract of the first flower (when present).


# 8.2 Explanations for individual characteristics

# Ad. 1: Plant: Shoot: color of first scaly leaves


Plant shoot: color of the first scaly leaves: Characteristic should be observed at the moment the first shoots emerge and before opening.



# Ad. 11: Leaf blade: shape



Ad. 12: Leaf blade: shape of base



# Ad. 14: Leaf blade: shape of apex (excluding tip)



acute



obtuse



3 rounded

Ad 14: Leaf blade: number of colors








3 three

Ad. 25, 26: Leaf blade: shape of color 2 and 3



Ad. 28: Leaf blade: number of clearly visible parallel veins



# Ad 29: Leaf blade: degree of bulging



1 absent to very weak



9 very strong

# Ad. 30: Leaf blade: degree of blistering



1 absent or weak



3 strong

# 9. <u>Literature</u>

Grenfell, D. and Shadrack, M., 2004: The color encyclopedia of Hosta's. Timber Press, Inc. Cambridge, UK, ISBN 0-88192-618-3

# 10. <u>Technical Questionnaire</u>

TEC	HNICAL QUESTIONNAIR	E	Page {x} of {y}	Reference Number:			
				Application date: (not to be filled in by the applicant)			
1.	Subject of the Technical Qu	ıesti	ionnaire				
	1.1 Botanical name	Hosta Tratt.					
	1.2 Common name	Hosta					
2.	Applicant						
	Name						
	Address						
	Telephone No.						
	Fax No.						
	E-mail address						
	Breeder (if different from a	ppli	cant)				
3.	Proposed denomination and	l bre	eeder's reference				
	Proposed denomination (if available)						
	Breeder's reference						

TECHNIC	CAL QU	JESTIONNAIRE	Page {x} of {y}	Reference Number:		
#4. Inform		_	eme and propagation o	of the variety		
	Variety	y resulting from:				
	4.1.1 Crossing					
(a) controlled cross [ ] (please state parent varieties)				[ ]		
	• • • • • • •	female parent	) x (	male parent		
(b) partially known cross [ ] (please state known parent variety(ies))						
	() x ( female parent			male parent		
		(c) unknown cro	OSS	[ ]		
	4.1.2	Mutation (please state paren	t variety)	[ ]		
	4.1.3	Discovery and dev (please state where	relopment e and when discovered	and how developed)		
***************************************	4.1.4	Other (please provide de	tails)			

<sup>&</sup>lt;sup>#</sup> Authorities may allow certain of this information to be provided in a confidential section of the Technical Questionnaire.

TEO	CHNICAL QUES	TIONNAIRE	Page {x} of {y}	Reference Number:			
4.2	Mathod of prope	agating the varie	fy				
4.2	4.2 Method of propagating the variety						
	4.2.1 Ve	getative propaga	ation				
	(a)	cuttings		[ ]			
	(b) in vitro propagation			[ ]			
	(c) other (state method) 4.2.2 Seed			[ ]			
				[ ]			
	4.2.3 Oth (please pro	her ovide details)		[ ]			

TECHNICAL QUESTIONNAIRE Page {x} of {y} Reference Number:

5. Characteristics of the variety to be indicated (the number in brackets refers to the corresponding characteristic in Test Guidelines; please mark the note which best corresponds).

corresponds).					
	Characteristics	Example Varieties	Note		
5.1 (2)	Plant: height (inflorescence excluded)				
	very short		1[]		
	very short to short		2[]		
	short		3[]		
	short to medium		4[]		
	medium		5[]		
	medium to tall		6[]		
	tall		7[]		
	tall to very tall		8[]		
	very tall		9[]		
5.4 (12)	Leaf blade: shape				
	lanceolate		1[]		
	narrow ovate		2[]		
	ovate		3[]		
	broad ovate		4[]		
	round		5[]		
5.2 (14??)	Leaf blade: variegation				
	absent		1[]		
	present		9[]		

# TG/HOSTA(proj.4) Hosta 2010-08-02 - 35 -

TECH	HNICAL QUESTIONNAIRE	Page {x} of {y}	Reference	e Number:	
	Characteristics	•		Example Varieties	Note
5.3 (15??)	Leaf blade: pattern of variegation				
	flamed				1[]
	striped				2[]
	spotted				3[]
	sectors				4[]
	marbled				5[]
	streaked				6[]

TECHNICAL QUESTI	Page {x} o	of {y}	Reference Nu	ımber:	
6. Similar varieties a Please use the followin candidate variety differ is (or are) most similar examination of distincts	ng table and ss from the va This inforn	box for con riety (or va nation may	mments to rieties) wh help the ex	ich, to the bes	t of your knowledge,
Denomination(s) of variety(ies) similar to your candidate variety	Characteri which your variety diffe similar var	candidate rs from the	of the cha	the expression aracteristic(s) he <b>similar</b> hety(ies)	Describe the expression of the characteristic(s) for <b>your</b> candidate variety
Example	Flower	color	0	range	orange red
to be completed					
Comments:					

TECHNICAL QUESTIONNAIRE	Page {x} of {y}	Reference Number:				
*7. Additional information which	Additional information which may help in the examination of the variety					
	In addition to the information provided in sections 5 and 6, are there any additional characteristics which may help to distinguish the variety?					
Yes [ ]	No [ ]					
(If yes, please provide details)						
7.2 Are there any special condition	ons for growing the vari	ety or conducting the examination?				
Yes [ ]	No [ ]					
(If yes, please provide details)						
7.3 Other information	Other information					
A representative color image of the variety should accompany the Technical Questionnaire.						
8. Authorization for release						
	Does the variety require prior authorization for release under legislation concerning the protection of the environment, human and animal health?					
Yes [ ] No	[ ]					
(b) Has such authorization been of	Has such authorization been obtained?					
Yes [ ] No	[ ]					
If the answer to (b) is yes, please attach a copy of the authorization.						

<sup>&</sup>lt;sup>#</sup> Authorities may allow certain of this information to be provided in a confidential section of the Technical Questionnaire.

TECHNICAL QUESTIONNAIRE	Page {x} of {y}	Reference Number:					
2. Information on plant material to be examined or submitted for examination.							
9.1 The expression of a characteristic or several characteristics of a variety may be affected by factors, such as pests and disease, chemical treatment (e.g. growth retardants or pesticides), effects of tissue culture, different rootstocks, scions taken from different growth phases of a tree, etc.							
9.2 The plant material should not have undergone any treatment which would affect the expression of the characteristics of the variety, unless the competent authorities allow or request such treatment. If the plant material has undergone such treatment, full details of the treatment must be given. In this respect, please indicate below, to the best of your knowledge, if the plant material to be examined has been subjected to:							
(a) Microorganisms (e.g. vir	us, bacteria, phytoplasi	ma) Yes [ ] No [ ]					
(b) Chemical treatment (e.g.	(b) Chemical treatment (e.g. growth retardant, pesticide)						
(c) Tissue culture	(c) Tissue culture						
(d) Other factors		Yes [ ] No [ ]					
Please provide details for wher	Please provide details for where you have indicated "yes".						
9.3 Has the plant material to be examined been tested for the presence of virus or other pathogens?							
Yes [ ]	Yes [ ]						
(please provide details as specified by the Authority)							
No [ ]							
10. I hereby declare that, to the best of my knowledge, the information provided in this form is correct:							
Applicant's name							
Signature	Signature Date						

[End of document]