TWP/1/21

Original: English

Date: June 9, 2017



International Union for the Protection of New Varieties of Plants

#### **Technical Working Party for Agricultural Crops**

Forty-Sixth Session Hanover, Germany, June 19 to 23, 2017

#### **Technical Working Party for Vegetables**

Fifty-First Session

Roelofarendsveen, Netherlands, July 3 to 7, 2017

#### **Technical Working Party for Ornamental Plants and Forest Trees**

Fiftieth Session

Victoria, Canada, September 11 to 15, 2017

#### **Technical Working Party for Fruit Crops**

Forty-Eighth Session

Kelowna, Canada, September 18 to 22, 2017

#### **Technical Working Party on Automation and Computer Programs**

Thirty-Fifth Session

Buenos Aires, Argentina, November 14 to 17, 2017

#### NUMBER OF GROWING CYCLES IN DUS EXAMINATION

Document prepared by the Office of the Union

Disclaimer: this document does not represent UPOV policies or guidance

#### **EXECUTIVE SUMMARY**

1. The purpose of this document is to report on the consideration of the number of growing cycles in DUS examination.

#### 2. The TWPs are invited to:

- (a) consider the presentations made by experts to the TWPs, at their sessions in 2016, simulating the impact of using different numbers of growing cycles on DUS decisions using actual data, as set out in the Annexes to this document:
- (b) consider the presentations made to the TWPs, at their sessions in 2017, on the impact of using different numbers of growing cycles on DUS decisions using actual data;
- (c) note that the TC agreed that the number of growing cycles for DUS examination should be the minimum necessary for a robust DUS decision and the establishment of a reliable variety description; and
- (d) note that the TC agreed that it was not appropriate to generalize that ornamental varieties should be examined in a single growing trial while other types of crops should be examined in two growing cycles and agreed that the typical number of growing cycles should be established on a crop-by-crop basis.

3. The structure of this document is as follows:

EXECUTIVE	SUMMARY	1					
BACKGROU	ND	2					
PRESENTAT	TIONS TO THE TWPS AT THEIR SESSIONS IN 2016	3					
Technica	l Working Party on Automation and Computer Programs	3					
	l Working Party for Ornamental Plants and Forest Trees						
	l Working Party for Vegetables						
Technica	l Working Party for Agricultural Crops	4					
Technica	l Working Party for Fruit Crops	4					
SIMULATIONS ON THE IMPACT OF USING DIFFERENT NUMBERS OF GROWING CYCLES ON DUS DECISIONS USING ACTUAL DATA PRESENTED TO THE TWPS AT THEIR SESSIONS IN 2016							
CONSIDERA	ATION BY THE TECHNICAL COMMITTEE AT ITS SESSION IN 2017	5					
PRESENTAT	TIONS TO THE TWPS AT THEIR SESSIONS IN 2017	5					
ANNEX I	"Number of growing cycles in DUS examination: simulation of impact on DUS decisions" prepared by an expert from Finland						
ANNEX II	"Minimum number of growing cycles" prepared by an expert from the Netherlands						
ANNEX III	"The impact of using different numbers of growing cycles on DUS decisions of vegetatively propagated ornamental varieties" prepared by an expert from Germany						
ANNEX IV	"Minimum number of growing cycles for DUS examination" prepared by an expert from France						
ANNEX V	"Number of growing cycles in DUS examination for fruit species" prepared by an expert from France						
ANNEX VI	"Variability of assessment data over years in apple" prepared by an expert from Germany						
ANNEX VII	"Interpreting variety descriptions for apple: environmental influence on quantitative characteristics" prepared by an expert from New Zealand						

4. The following abbreviations are used in this document:

TC: Technical Committee

TC-EDC: Enlarged Editorial Committee

TWA: Technical Working Party for Agricultural Crops

TWC: Technical Working Party on Automation and Computer Programs

TWF: Technical Working Party for Fruit Crops

TWO: Technical Working Party for Ornamental Plants and Forest Trees

TWPs: Technical Working Parties

TWV: Technical Working Party for Vegetables

#### **BACKGROUND**

5. The TC, at its fifty-second session, held in Geneva from March 14 to 16, 2016, received the following presentations on variety descriptions and the role of plant material, including minimum number of growing cycles for DUS examination (in order of presentation):

Variety descriptions and the role of plant material, including minimum number of growing cycles for DUS examination	France (Mr. Richard Brand)
Development and use of variety descriptions	Germany (Ms. Beate Rücker)
Minimum number of growing cycles	Netherlands (Mr. Kees van Ettekoven)
Using variety descriptions and length of testing – A New Zealand perspective	New Zealand (Mr. Chris Barnaby)

6. The TC considered the discussion on the number of growing cycles in DUS examination and agreed to invite members of the Union to simulate the impact of using different numbers of growing cycles on DUS decisions using actual data and to report on their results at the TWP sessions in 2016 and at the fifty-third session of the TC (see document TC/52/29 Rev. "Revised Report", paragraph 204).

#### PRESENTATIONS TO THE TWPS AT THEIR SESSIONS IN 2016

7. On April 12, 2016, by means of Circular E-16/095, the TC and TWP experts were invited to make presentations to the TWPs, at their sessions in 2016, to simulate the impact of using different numbers of growing cycles on DUS decisions using actual data and to report on their results at the TWP sessions in 2016 and at the fifty-third session of the TC.

#### Technical Working Party on Automation and Computer Programs

- 8. The TWC considered documents TWC/34/15, TWC/34/15 Add. and TWC/34/21 (see document TWC/34/32 "Report", paragraphs 106 to 112).
- 9. The TWC received a presentation by the expert from Finland on "Number of growing cycles in DUS examination simulation of impact on DUS decisions", a copy of which is reproduced in document TWC/34/15 Add. and by an expert from the Netherlands on "Minimum number of growing cycles", a copy of which is reproduced in the Annex to document TWC/34/21.
- 10. The TWC noted that for some members DNA tests were being considered for reducing the number of growing cycles while retaining decisions based on a growing trial.
- 11. The TWC noted the experience of an expert of Argentina that, in the case of vegetatively propagated and self-pollinated crops, a second growing cycle would not be necessary in cases where distinctness was confirmed with clear differences between varieties (e.g. disease resistance characteristics) in a first growing cycle.
- 12. The TWC welcomed the offers by France, Germany and the Netherlands to simulate the impact of using different numbers of growing cycles on DUS decisions using actual data to be reported to the TWC at its thirty-fifth session.
- 13. The TWC noted that, for cross-pollinated varieties, for some UPOV members a third growing cycle was used to examine distinctness, such as in meadow fescue, red clover, timothy, turnip rape and white fescue in Finland.

#### Technical Working Party for Ornamental Plants and Forest Trees

- 14. The TWO considered documents TWO/49/15 and TWO/49/15 Add. (see document TWO/49/25 Rev. "Revised Report", paragraphs 53 to 56).
- 15. The TWO received a presentation by an expert from Germany, as reproduced in the Annex to document TWO/49/15 Add.<sup>1</sup>. The TWO noted the results of the simulation on the impact of using two growing cycles on DUS decisions using actual data for vegetatively propagated ornamental varieties and noted that decisions did not differ from those taken after one growing cycle.
- 16. The TWO noted the conclusion that a variety description was linked to the circumstances of the DUS examination, for example because the observed notes for some quantitative characteristics could fluctuate between growing cycles. The TWO agreed that for vegetatively propagated ornamental varieties DUS examination was usually based on side-by-side comparison between candidate and most similar varieties facilitating decisions on DUS after a single growing cycle.

#### Technical Working Party for Vegetables

- 17. The TWV considered documents TWV/50/15 and TWV/50/15 Add. (see document TWV/50/25 "Report", paragraphs 76 to 81).
- 18. The TWV received presentations on "Minimum number of growing cycles", by an expert from France and by an expert from the Netherlands, copies of which are provided in document TWV/50/15 Add. <sup>1</sup>.
- 19. The TWV agreed that it was necessary to consider the minimum number of growing cycles on a case by case basis in order to design a DUS examination in the most efficient and effective way. It noted that the

A copy of this presentation is presented as an annex to this document: see paragraph 32.

A copy of this presentation is presented as an annex to this document: see paragraph 32.

quality of information provided by the applicants in the Technical Questionnaire could affect the choice of minimum number of growing cycles and agreed that possibilities might be explored to provide guidance (e.g. on photographs) and incentives for applicants to provide accurate and reliable data, for example by offering the prospect of a reduced number of growing cycles. The potential of molecular data to improve the selection of similar varieties was also considered as a possible means of reducing the minimum number of growing cycles in some situations. It was also noted that a second growing cycle for a particular variety might not be required if a variety was very clearly distinct from all varieties of common knowledge after a single growing cycle, although a second cycle might be required for uniformity, stability and description purposes (see TGP/7/4, chapter 4.1.2).

- 20. The TWV agreed that a reduction of the number of the cycles in DUS examination might have an impact on the accuracy of the variety description and that increase of the use of reduced number of growing cycles could have an important increase on the examination cost per cycle.
- 21. The TWV noted that the United Kingdom planned to simulate the impact of using different numbers of growing cycles on DUS decisions using actual data and to report on their results at the fifty-third session of the TC. On January 25, 2017, the expert from the United Kingdom informed the Office of the Union that it would not be possible to report on the results of the simulation to the TC at its fifty-third session.

#### Technical Working Party for Agricultural Crops

- 22. The TWA considered documents TWA/45/15 and TWA/45/15 Add. (see document TWA/45/25 "Report", paragraphs 59 to 62).
- 23. The TWA noted that the TC, at its fifty-second session, had agreed to invite members of the Union to simulate the impact of using different numbers of growing cycles on DUS decisions using actual data and to report on their results at the TWP sessions in 2016 and at the fifty-third session of the TC. The TWA agreed that the simulation of impact of using different numbers of growing cycles on DUS decisions should take into consideration the quality of variety descriptions.
- 24. The TWA received a presentation by an expert from the Netherlands, as reproduced in the Annex to document TWA/45/15 Add. 1.
- 25. The TWA welcomed the offers from France, Germany, the Netherlands, Poland and the United Kingdom to simulate the impact of using different numbers of growing cycles on DUS decisions and the quality of variety descriptions using actual data and to report on their results at the TWA at its forty-sixth session.

#### Technical Working Party for Fruit Crops

- 26. The TWF considered document TWF/47/15 (see document TWF/47/15 "Report", paragraphs 74 to 80).
- 27. The TWF received a presentation on the "Number of growing cycles in DUS Examination for fruit species" by an expert from France. A copy of this presentation is provided in Annex I to document TWF/47/15 Add.  $^1$
- 28. The TWF received a presentation on "Variability of assessment data over years in apple" by an expert from Germany. A copy of this presentation is provided in Annex II to document TWF/47/15 Add. 1.
- 29. The TWF received a presentation on "Interpreting Variety Descriptions for Apple Environmental influence on Quantitative Characters" by an expert from New Zealand. A copy of this presentation is provided in Annex III to document TWF/47/15 Add. 1.
- 30. The TWF agreed on the importance of the variety collections, in order to have reliable data when comparing varieties during DUS examination.
- 31. The TWF agreed that some characteristics are more efficient than others to examine distinctness.

A copy of this presentation is presented as an annex to this document: see paragraph 32.

SIMULATIONS ON THE IMPACT OF USING DIFFERENT NUMBERS OF GROWING CYCLES ON DUS DECISIONS USING ACTUAL DATA PRESENTED TO THE TWPS AT THEIR SESSIONS IN 2016

32. The following simulations on the impact of using different numbers of growing cycles on DUS decisions using actual data presented to the TWPs, at their sessions in 2016, are reproduced as Annexes I to VII to this document:

Presentation title:	Reference documents:
Number of growing cycles in DUS examination: simulation of impact on DUS decisions (Annex I to this document)  Presentation by an expert from Finland	TWC/34/15 Add.
Minimum number of growing cycles (Annex II to this document) Presentation by an expert from the Netherlands	TWC/34/21; TWV/50/15 Add.; and TWA/45/15 Add.
The impact of using different numbers of growing cycles on DUS decisions of vegetatively propagated ornamental varieties (Annex III to this document)  Presentation by an expert from Germany	TWO/49/15 Add.
Minimum number of growing cycles for DUS examination (Annex IV to this document)  Presentation by an expert from France	TWV/50/15 Add.
Number of growing cycles in DUS examination for fruit species (Annex V to this document) Presentation by an expert from France	TWF/47/15 Add.
Variability of assessment data over years in apple (Annex VI to this document)  Presentation by an expert from Germany	TWF/47/15 Add.
Interpreting variety descriptions for apple: Environmental influence on quantitative characteristics (Annex VII to this document) Presentation by an expert from New Zealand	TWF/47/15 Add.

#### CONSIDERATION BY THE TECHNICAL COMMITTEE AT ITS SESSION IN 2017

- 33. The TC, at its fifty-third session, held in Geneva from April 3 to 7, 2017, considered document TC/53/21 "Number of growing cycles" (see document TC/53/31 "Report", paragraphs 183 to 187).
- 34. The TC considered the presentations made by experts at the TWP sessions in 2016, simulating the impact of using different numbers of growing cycles on DUS decisions using actual data, as set out in the Annexes to this document.
- 35. The TC noted the offers by members of the Union to make presentations to the TWPs, at their sessions in 2017, on the impact of using different numbers of growing cycles on DUS decisions using actual data and agreed to invite the TWPs to report to the TC, at its session in 2018.
- 36. The TC noted the expression of interest by Authorities to reduce the costs associated with DUS examination and agreed that the number of growing cycles for DUS examination should be the minimum necessary for a robust DUS decision and the establishment of a reliable variety description.
- 37. The TC agreed that it was not appropriate to generalize that ornamental varieties should be examined in a single growing trial while other types of crops should be examined in two growing cycles and agreed that the typical number of growing cycles should be established on a crop-by-crop basis.

#### PRESENTATIONS TO THE TWPS AT THEIR SESSIONS IN 2017

38. The presentations made at the TWPs, at their sessions in 2017, under this agenda item will be published as separate documents for the respective TWPs.

#### 39. The TWPs are invited to:

(a) note the presentations made by experts to the TWPs, at their sessions in 2016, simulating the impact of using different numbers of growing cycles on DUS decisions using actual data, as set out in the Annexes to this document:

TWP/1/21 page 6

- (b) note that the TC agreed that the number of growing cycles for DUS examination should be the minimum necessary for a robust DUS decision and the establishment of a reliable variety description;
- (c) note that the TC agreed that it was not appropriate to generalize that ornamental varieties should be examined in a single growing trial while other types of crops should be examined in two growing cycles and agreed that the typical number of growing cycles should be established on a crop-bycrop basis; and
- (d) consider the presentations to be made to the TWPs, at their sessions in 2017, on the impact of using different numbers of growing cycles on DUS decisions using actual data.

[Annexes follow]

TWP/1/21

#### ANNEX I

# NUMBER OF GROWING CYCLES IN DUS EXAMINATION -SIMULATION OF IMPACT ON DUS DECISIONS

Presentation by an expert from Finland at the thirty-fourth session of the Technical Working Party on Automation and Computer Programs



Number of growing cycles in DUS
examination
-simulation of impact on DUS decisions

Sami Markkanen Finland TWC 34, Shanghai

## Principles of simulation



The simulation in this study is DUS testing performed in the Finnish Food Safety Authority

Type of data is DUS desicions on cross-pollinated species from year 2003 to 2015

Minimum testing period for cross-pollinated species is two years (cycles) and maximum three years

TWC 34 Shanghai 2016

# Species reported and methods used in DUS testing



#### **Species**

- Timothy (Phleum pratense, TG/34/6)
- Meadow fescue (Festuca pratensis, TG/39/8)
- Red clover (Trifolium pratense, TG/5/7)
- White clover (Trifolium repens, TG/38/7)
- Turnip rape (Brassica rapa var. silvestris, TG/185/3)

#### Methods used in DUS Testing

- COYD/COYU method (DUSTNT program)
- Chi square method
- Data from plot observations (MG,VG)

TWC 34 Shanghai 2016



## Question

How many growing cycles are needed for DUS desicion?

- Two or three?

The focus is on distinctness, uniformity problems are rarely present in this data

TWC 34 Shanghai 2016

## Summary table



Amount of growing cycles needed for making the DUS decision

Species	Candidates D after 2 cycles	Candidates Dafter 3 cycles	total amount of varieties
Timothy	10 (34%)	19 (66%)	29
Meadow fescue	6 (35%)	11 (65%)	17
Red dover	13 (69%)	6 (31%)	19
White clover	3 (75%)	1 (25%)	4
Turnip rape	13 (72%)	5 (28%)	18

Note: there were not distinct varieties after 3 years in all species, but these were not included in the table, because 3 years is the maximum time allowed for DUS test

TWC 34 Shanghai 2016

### Conclusions



For timothy and meadow fescue three growing cycles are usually needed for making the distinctness decision.

Red clover, white clover and turnip rape are more commonly distinct after two growing cycles.

This could indicate that varieties of red and white clovers and turnip rape are more genetically isolated which shows in the phenotype, reflected by characteristics present in the TG.

Still, within the species, the amount of growing cycles needed for DUS desicion is mostly connected with the characteristics of the candidate variety compared to the reference varieties.

TWC 34 Shanghai 2016

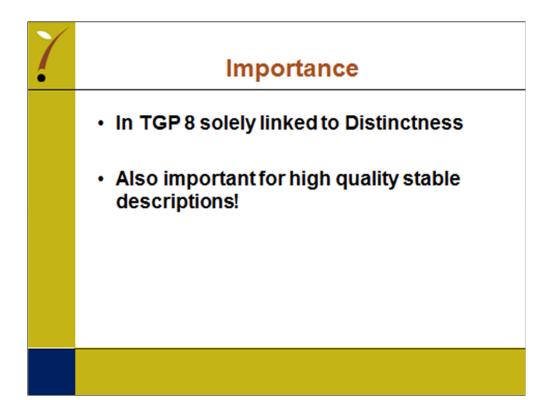
#### ANNEX II

#### MINIMUM NUMBER OF GROWING CYCLES

Presentation by an expert from the Netherlands at the thirty-fourth session of the Technical Working Party on Automation and Computer Programs, at the fiftieth session of the Technical Working Party for Vegetables and at the forty-fifth session of the Technical Working Party for Agricultural Crops

7	
	Minimum Number of growing cycles
	2016 Naktuinbouw

# TGP 8: 1.2.2.7 The rationale for using independent growing cycles is that if the observed difference in a characteristic results from a genotypic difference between varieties, then that difference should be observed if the varieties are compared again in a similar environment but in an independent growing cycle



# Number of growing cycles • Mentioned in TG's based on factors: • the number of varieties to be compared in the growing trial, • the influence of the environment on the expression of the characteristics, and • the degree of variation within varieties, • the features of propagation of the variety e.g. whether it is a vegetatively propagated, self-pollinated, cross-pollinated or a hybrid variety.



## Independent growing cycles

 When a characteristic is observed in a growing trial in two independent growing cycles, it is generally observed in two separate plantings or sowings.

However, in some perennial crops, such as fruit trees, the growing cycles take the form of one trial observed in two successive years.



# Independent growing cycles

- Two cycles in same place
  - Usually two years to have comparable environment. Two plantings in one place in one year is possible with sufficient time between plantings.
- Two cycles in different places in one year
  - Possible with sufficient distance between places, but risk to introduce new variation



### **Practice**

- Roughly the present UPOV practice:
- Seed propagated agricultural and vegetable crops: two independent growing cycles
- Fruit crops: two independent growing cycles
- Vegetatively propagated ornamentals: one growing cycle



# Full growing cycles?

- Bolting characteristics in separate trial once, also for crops with two cycles
- Disease resistant tests in separate trial once, also for crops with two cycles
- Some additional tests as Light Sprout tests in potato separate from normal growing trial
- Can DNA test replace one year of growing trial?



## Items for discussion

- Re-think the criteria to establish the number of cycles. Apply on a crop by crop basis or even application by application.
- Can we consider two independent tests instead of growing cycles? E.g.
  One full growing cycle plus an additional test such as a resistance test, a light sprout test or a DNA test?
- Will applicants accept a less predictable system (costs)?

[Annex III follows]

#### ANNEX III

# THE IMPACT OF USING DIFFERENT NUMBERS OF GROWING CYCLES ON DUS DECISIONS OF VEGETATIVELY PROPAGATED ORNAMENTAL VARIETIES

Presentation by an expert from Germany at the forty-ninth session of the Technical Working Party for Ornamental Plants and Forest Trees



#### TWO/49/15

#### NUMBER OF GROWING CYCLES IN DUS EXAMINATION

The Impact Of Using Different Numbers Of Growing Cycles On DUS Decisions

Of Vegetatively Propagated Ornamental Varieties



Presentation by Andrea Menne, Germany

2

In most of the TGs for ornamental varieties one year of testing is recommended.

For the DUS test one year of testing is in most cases sufficient for vegetatively propagated ornamental varieties, because

- The differences between the varieties are big compared to environmental effects and the variation within varieties.
- The decision on distinctness is based on a side-by-side visual comparison in the growing trial.
- The detection of off-types is normally not influenced by the environment.

But: The growing cycle may have an impact on the variety description due to differences in the expression of characteristics between growing cycles.

## Example: Pelargonium variety, description of 2013 and 2014

	One note difference compared to 2	2 notes difference compared to 2013						
	Characteristic	State of Expression	2013		2014			
1	Plant: growth type	upright	1		1			
2	Plant: height of foliage	medium to tall	6	tall to very tall	8			
4	Plant: width	medium to broad	6		6			
5	Stem: color	green	2		2			
6	Stem: anthocyanin coloration	medium to strong	4	medium	3			
7	Leaf blade: length	long	7	medium to long	6			
8	Leaf blade: width	medium to broad	6		6			
9	Leaf blade: depth of sinus	shallow to medium	4	medium	5			
10	Leaf blade: undulation of margin	medium	5	weak to medium	4			
11	Leaf blade: base	slightly open	3	slightly open to closed	4			
12	Leaf blade: variegation	absent	1		1			
13	Leaf blade: main color	dark green	6		6			
16	Leaf blade: conspicuous. of zone	medium to strong	6		6			
17	Leaf blade: position of zone	in middle	2		2			
18	Leaf blade: relative size of zone	small	1		1			
19	Peduncle: length	medium to long	6		6			

	Characteristic	State of Expression	2013		201
20	Peduncle: anthocyanin coloration	strong to very strong	8		8
21	Inflorescence: height	tall to very tall	8	medium to tall	6
22	Inflorescence: width	broad	7	medium	5
23	Inflorescence: no of open flowers	medium to many	6		6
24	Inflorescence: length of largest fl.	short to medium	4	medium	5
25	Inflorescence: width of largest flower	medium to broad	6		6
26	Inflorescence: length of pedicel	long	7	medium to long	6
27	Pedicel: anthocyanin coloration	strong	7	strong to very strong	8
28	Pedicel: swelling	absent	1		1
29	Flower: type	double	2		2
31	Flower: number of petals	medium	5		5
32	Flower: cross section in lateral view	flat	2		2
33	Flower: presence of stripes	absent	1		1
36	Sepal: reflexing	absent or weak	1		1
37	Sepal: anthocyanin coloration	medium	5	medium to strong	6
38	Upper petal: width	medium	5	medium to broad	6
39	Upper petal: shape	spatulate	4		4
40	Upper petal: margin at apex	entire	1		1
41	Upper petal: color of margin	red	50A	red	460
42	Upper petal: color of middle	red	50A	red	460

	Characteristic	State of Expression	2013		2014
43	Upper petal: color of lower side	red	43B	red	43A
44	Upper petal: conspicuou. of marking	absent or very weak	1		1
45	Upper petal: type of marking	stripes only	1		1
48	Upper petal: zone at base	absent	1		1
51	Lower petal: color of margin	red	46C	red	50A
52	Lower petal: color of middle	red	50A	red	50A
53	Lower petal: color of lower side	red	46C	red	43B
54	Lower petal: conspicuou. of marking	absent or very weak	1		1
57	Lower petal: zone at base	absent	1		1
60	Inner petal: colour of upper side	red	46C	red	46C

- Out of 46 characteristics only 3 deviate from one year to the next by two notes.
- 10 characteristics deviate by one note.

6

#### Consequences

• When taking a decision on distinctness the expert needs to be aware which characteristics are sensitive to the environment.

Environmental effects have to be considered for:

- (a) The comparison of similar varieties in the same growing trial (side-by-side comparison).
- (b) The exclusion of clearly distinct varieties from the growing trial (comparison with descriptions in the variety collection).
- (c) The test for stability/identity (comparison side-by-side with previous sample or with description).

It is very important to emphasize that the variety description is linked to the year of testing.

Question: Are all varieties in the same trial reacting in the same way on the environmental conditions?

#### **Example: Two varieties of Impatiens New Guinea Group**

One note difference compared to 2010 2 notes difference compared to 2010 Variety Variety One Two Characteristic 1 QN Plant: height of foliage 2 QN Plant: width 3 QN Shoot: anthocyanin coloration 4 QN Petiole: length 5 QN Petiole: anthocyanin coloration 6 QN Leaf blade: length 7 QN Leaf blade: width 8 QN Leaf blade: length/width ratio 11 QN Leaf blade: anthocyanin coloration 15 QN Pedicel: length 16 QN Pedicel: anthocyanin coloration 18 QN Flower: width 26 QN Upper petal: width 27 QN Lateral petal: width 28 QN Lower petal: length 24 QN Flower: size of eye zone 

			Variety	One		Variety	Two	
		Characteristic	2010	2012	2013	2010	2012	2013
12	QL	Leaf blade: color of lower side between veins	1	1	1	1	1	1
14	QL	Leaf blade: color of veins on lower side	2	2	2	2	2	2
17	QL	Flower: type	1	1	1	1	1	1
19	QL	Flower: number of colors	1	1	1	1	1	1
23	QL	Flower: eye zone	9	9	9	9	9	9
20	PQ	Flower: main color of upper side	N30A	N30A	N30A	N30A	N30A	N30/
25	PQ	Flower: main color of eye zone	46B	46B	45A	46B	46B	45A

#### **General Observations**

- In particular, the state of expression of quantitative characteristics can be more variable over the years.
- Some quantitative characteristics react more sensitive to the environment than others.
- Not all varieties react in the same way to changes of the environment.
- If a variety is observed in one growing period only, the possible variation in the state of expression is unknown.

Besides the growing conditions during the testing period also other factors can influence the expression of the plant characteristics, e.g. the conditions under which the mother plants were kept, or the position on the mother plant where the cutting was taken.

[End of document]

[Annex IV follows]

#### TWP/1/21

#### ANNEX IV

#### MINIMUM NUMBER OF GROWING CYCLES FOR DUS EXAMINATION

Presentation by an expert from France at the fiftieth session of the Technical Working Party for Vegetables



TC UPOV Workshop (March 2016) – Further discussions...

#### 1. Number of growing cycles for DUS examination:

- How many, at minimum?
- Which aims?
- A feedback on "basic" rules
  - Can we propose some evolutions?



#### 1- Number of growing cycles for DUS exam

So, today, to validate « sufficiently consitent differences »:

« Only» the following options (depending on the crops)

-<u>field crops</u> 2 DUS cycles -vegetables 2 DUS cycles

-fruits 2 DUS cycles + opening to 1 DUS cycle (cost)

-ornamentals 1 DUS cycle + species with 2 DUS cycles

Where is the logic of these guidances?





#### 1- Number of growing cycles for DUS exam

TGP/8/2: PART I: 1. DUS TRIAL DESIGN

#### 1.2 Growing cycles¹

**UPOV Framework** 

1.2.1.2 The UPOV Test Guidelines, where available, specify the recommended number of growing cycles. When making the recommendation, the experts drafting the UPOV Test Guidelines take into account factors such as the number of varieties to be compared in the growing trial, the influence of the environment on the expression of the characteristics, and the degree of variation within varieties, taking into account the features of propagation of the variety e.g. whether it is a vegetatively propagated, self-pollinated, cross-pollinated or a hybrid variety.

#### Yes, BUT ... NO absolute rules

- Better controled conditions under glasshouse? Not really
- Sexual/Vegetatively reproduced ? A lot of exceptions
- Autogamy/Allogamy? Too many significative exceptions





#### TWP/1/21 Annex IV, page 3

#### 1- Number of growing cycles for DUS exam Consistency of the DISTINCTION... "at least 2 independent GROWING cycles" TGP/8/2: PART I: 1. DUS TRIAL DESIGN 1.2 Growing cycles<sup>1</sup> **UPOV Framework** 1.2.1 Introduction 1.2.1.1 A key consideration with regard to growing trials is to determine the appropriate number of growing cycles. In that respect, document TGP/7, Annex I: TG Template, section 4.1.2, states: Consistent Differences "The differences observed between varieties may be In addition, in some circumstances, the is not such that more than a single growing cycle is required to provide assurance that the differences observed between varieties are sufficiently consistent. a characteristic, observed in a growing trial, i is to examine the characteristic in at leas Groupe d'Étude et de contrôle des Variétés Et des Semences **GEVES**

#### 1- Number of growing cycles for DUS exam

Consistency of the DISTINCTION... "at least 2 independent GROWING cycles"

- 1.2.2 Independent growing cycles
- 1.2.2.1 As indicated in section 1.2.1.1, one means of ensuring that a difference in a characteristic, observed in a growing trial, is sufficiently consistent is to examine the characteristic in at least two independent growing cycles.
- 1.2.2.2 In general, the assessment of independence is based on the experience of experts.
- 1.2.2.3 When a characteristic is observed in a growing trial in two independent growing cycles, it is generally observed in two separate plantings or sowings. However, in some perennial crops, such as fruit trees, the growing cycles take the form of one trial observed in two successive years.
- 1.2.2.4 When field or greenhouse crop trials are planted/sown in successive years, these are considered to be independent growing cycles.
- 1.2.2.5 Where the two growing trials are in the same location and the same year, a suitable time period between plantings may provide two independent growing cycles. In the case of trials grown in greenhouses or other highly controlled environments, provided the time between two sowings is not "too short", two growing cycles are considered to be independent growing cycles.
- 1.2.2.6 Where two growing cycles are conducted in the same year and at the same time, a suitable distance or a suitable difference in growing conditions between two locations may satisfy the requirement for independence.
- 1.2.2.7 The rationale for using independent growing cycles is that if the observed difference in a characteristic results from a genotypic difference between varieties, then that difference should be observed if the varieties are compared again in a similar environment but in an independent growing cycle.



1- Number of growing cycles for DUS exam

Consistency of the DISTINCTION... "at least 2 independent GROWING cycles"

- Severals available arrangements (TGP/8/2, 1.2.2)
- Independance based on the experts' experience

#### →Why?

Robustness on distinction, and regularly on QUALITATIVE characteritics

#### → Which cycle?

Different seasons, years, places, conditions (openfield/greenhouse)

#### → How?

Different sowings, or only one planting during several years

but same materiel (trees)





1- Number of growing cycles for DUS examination

**Check Uniformity** 

For somes species <u>or varieties</u>, we assess uniformity based on the off-type approach

... it exits UPOV tables which take care already of the risks


(especially the risk to exam on unique sample and eventually one cycle)

#### →One cycle may be enough

And, for species <u>or varieties</u> not suitable for the off-type approach, and for candidate varieties where there are doubts (interection with environnement), it is <u>necessary</u> to continue the U examination

→Additional cycle(s) needed

with eventually descendance to be considered.





Check Stability

TGP11 "(...) Experience has demonstrated that, for many types of variety, when a variety has been shown to be uniform, it can also be considered to be stable. (...)"

So once a variety is U on a single DUS cycle base,

→One cycle may be enough

→Additional cycle(s) needed? Why?

- → to rely on maintenance control
- → consider new tools (molecular identification, DNA storage...) to check the compliance of renewals of the material



1- Number of growing cycles for DUS examination

CONCLUSION

#### For a reliable DUS examination

- -with results as quickly and consistent as possible,
- -at the « right » cost

(if possible less expensive, without loss of the PBR strength)

#### The « single DUS examination » can be an option.

- with associated tools to consider, case by case
  - Additional cycle(s) when needed
  - Participation of the applicant in the DUS
  - Assitance of molecular markers



#### TWP/1/21

#### ANNEX V

#### NUMBER OF GROWING CYCLES IN DUS EXAMINATION FOR FRUIT SPECIES

Presentation by an expert from France at the forty-seventh session of the Technical Working Party for Fruit Crops

# Number of growing cycles in DUS examination for Fruit species UPOV TWF 2016 - France GEVES

# Number of growing cycles in DUS examination

Can we evolve on minimum number of DUS growing cycles?



# Today, to validate « sufficiently consistent differences »:

-field crops 2 DUS cycles

-vegetables 2 DUS cycles

-fruits 2 DUS cycles + opening to 1 DUS cycle

-ornamentals 1 DUS cycle + species with 2 DUS cycles





# Number of growing cycles in DUS examination

CPVO R&D Project « reducing the number of obligatory observation periods in DUS testing for candidate varieties in the fruit sector », 2013, (Brand, Palau, Gandelin for GEVES France)



Influence of the reduction of the number of observation periods on Distinctness, Uniformity and description



For France, investigation on candidate varieties that have their DUS test ended between 2007 and 2011: **154 peach** varieties, **40 apple** varieties, either seedling or mutants.

- the second year of observation revealed a possible problem of distinctness
- the second year of observation revealed a possible problem of uniformity
- some characteritics are affected by the second year of observation



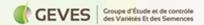
# Number of growing cycles in DUS examination

#### Results

#### Peach:

148 hybrids studied: all of them could have been declared D and H after 1 year of observation.

But none could have been fully described after only one year.



#### Results

#### Apple:

19 mutants studied: 7 revealed problems of distinctness during the first year, 2 during the second year. No problem of Uniformity revealed during the second year. None could have been fully described after only one year.

19 hybrids studied: all of them could have been declared D and H after 1 year of observation.

2 of them got a full description after 1 year of observation.



## Number of growing cycles in DUS examination

#### Results

Between 2007 and 2011, the examiners knew that they had 2 years to describe the variety: in some cases, the description should probably have been done in 1 year.



# in some cases, it is possible to reduce the number of observation cycles

We don't forget that some characters can evoluate beween third and four leaves, especially for Peach.



in 2015, first year that France proceeded with 1 significant fruit production observation, if:

- this is a hybrid variety
- the observations of the first fruits and the first significant production are consistant
- the variety is clearly Distinct
- the examiner manages to produce a full description



4 hybrids for Apple 1 hybrid for Pear



# Number of growing cycles in DUS examination

Highly valuable for the **applicant** (quicker valorization of innovation, reducing costs) and for the **examiner** (reducing time of work on very simple cases).

If here is any doubt, proceed to a second year of observation!



TWP/1/21

#### ANNEX VI

#### VARIABILITY OF ASSESSMENT DATA OVER YEARS IN APPLE

Presentation by an expert from Germany at the forty-seventh session of the Technical Working Party for Fruit Crops



# Variability of assessment data over years in apple

Erik Schulte, Bundessortenamt UPOV-TWF 2016



## **DUS** examination in apple

- Records since 1992
- Large living collection (2016: 550 varieties)
- Datas stored in database (2016: 600 varieties)
- Long term data comparison revealed variation over years:

What are the reasons? How to deal with?



Bundessortensmi

## Factors with influence on DUS characteristics:

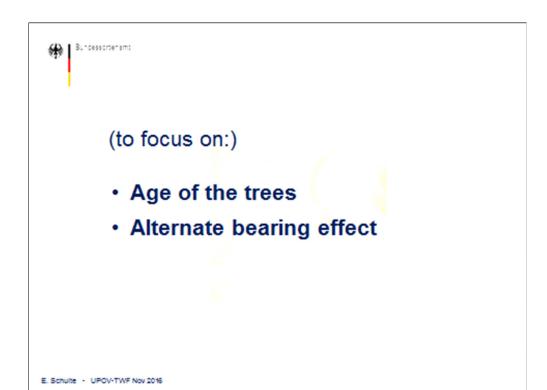
- Alternate bearing (effect on e.g.: type of bearing, shoot thickness, leaf [green] coloration)
- Age of tree (e.g. type of bearing, tree habit, internode length, fruit size)
- Climatic conditions (e.g. ballon stage color, anthocyanin coloration, fruit over color, fruit russetting, stalk length, all phenological data)
- Shoot thickness (e.g. shoot pubescence [shoot thickness itself depends on fruit set])
- Pollination (e.g. fruit ratio length/width)
- Flower set (e.g. flower diameter)
- . Fruit set (e.g. tree vigor and habit, shoot thickness, leaf [green] coloration, fruit ground and over color, fruit size, fruit ribbing)
- . Fruit maturity (e.g. fruit skin and flesh color, fruit firmness, greasiness of skin)

E. Schulte - UPOV-TWF Nov 2016



Bundessortenam:

Can this be proved?







# Influence of age of tree on fruit size (variety 'Elstar', plantation in 1993 and 2003)


<b>18</b> 32	fruit set	fruit size
year	(note)	(note)
1995	2	7
1996	5	6
1997	5	5
1998	5	5
1999	3	4
2000	4	4
2001	4	3
2002	4	5
2005	3	6
2006	5	5
2007	4	4
2008	7	5


E. Schulte - UPOV-TWF Nov 2016



(to focus on:)

- Age of the trees
- Alternate bearing effect







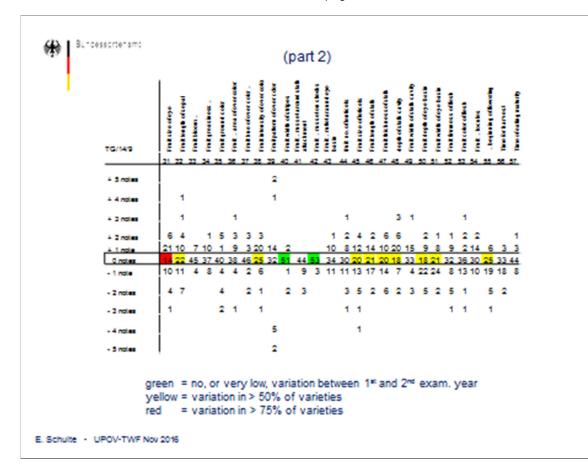


# Variation of characteristic assessments

(exam. years 2011+2012, 56 varieties)

TG/149	Treevigor	diam'y	Treechaba	* Gamfrachtent	. short bit been	Photoco	. shoot color.	. sheetpateman	blenodes	C Leaftitecaliste.	Leaftstecker	Leathtracming	Leafthdeerafe Reafthan	code	Leafthree beitiger.	in Leafthdec pateonno.	Pododokena	Patric Codesifering	÷.	Procent dispeter.	petrik	rediffic to an Bern	No.	-01.24	I remodel	Continuent	Post Milanus	-degraph	Transference of	G frakcomang.
± 5 notes	!																													
4.4 notes	ļ																											1		
4 3 notes	ļ						1	1				1								1			1					2		
4 2 notes	1		1	1	5	5	2	4	5	_	3	5		2	7	3	1	3		5	_		9	3	3	2	1	2		
4 1 mile	13	-	<del>17</del>	12	17	꾩	30	*	_	_	_	<u>15</u>	10	훘				101	0.2 12.1	_	÷	-6	<del>2</del>	å	끚	-6	-2	*		*
- 1 notes	18	-	5		12	_		10	_	10		13		20	4		11		4 1		7	7			15			4		ii
- 2 notes	6			1	6	2	1	7	5		2		3	3			1	6		2				7	3	1	3	1	1	
- 2 notes	!						2	1						1				2							1			1		
- 4 notes	l							2																1				6		
- 5 notes																												3		

green = no, or very low, variation between 1st and 2nd exam. year yellow = variation in > 50% of varieties



Bundessortensm:

## **Conclusions:**

- apply Equal treatment (pruning, fertilization etc.)
- try to reduce Alternate bearing effect (by thinning, pruning etc.),
- minimize Environmental effect + Age effect on final description by testing >1 year

TWP/1/21

#### ANNEX VII

# INTERPRETING VARIETY DESCRIPTIONS FOR APPLE: ENVIRONMENTAL INFLUENCE ON QUANTITATIVE CHARACTERISTICS


Presentation by an expert from New Zealand at the forty-seventh session of the Technical Working Party for Fruit Crops





## Methodology

- Data was collected over three growing seasons beginning in spring 2011 and recently concluding in autumn 2014
- Each variety was represented by five trees in the variety collection
- Five samples for measurement were taken from each of the five trees
- The same principles used for DUS evaluation were applied to the assessment and data collection





#### Over years variability measured by standard deviation

Characteristic	Le	af lengt	h	L	eaf widt	h	Petiole length				
Year	2011/12	2012/13	2013/14	2011/12	2012/13	2013/14	2011/12	2012/13	2013/14		
Astec	6.6	8.5	8.9	5.4	6.5	5.7	2.5	4.6	3.3		
Surkitt Cala	11.9	8.3	10.3	6.4	6	4.1	5.7	3.6	3.8		
Cripps Pink	8.2	6	8.9	5.2	5.9	7	2.9	1.6	2.7		
Delblush	10.7	7.7	10.1	8.5	6.3	6.4	5.9	4.1	3.5		
Granny Smith	9.8	6.7	7	7	4.3	6.2	3.1	8.1	2.5		
Honeyerisp	8.5	5.6	7.1	5.3	5.9	5.2	3.8	3.4	3.4		
Marini Rod	8.2	8.9	8.4	5.6	5.9	3.3	3.3	4.6	3.9		
Pinove		10.7	8.7	7.2	6.8	5.4	4.5	3.8	4.1		
Royal Cala	9.8	8.7	10.4	6.5	4.6	6.9	4.2	4.8	5.1		
Sunrise	7.4	8.2	7.4	5.2	5.6	4.9	3.2	3.6	3.9		
Coxa Orango	6.4	6.9	9.3	4.7	4.3	5.3	4.6	3.3	3.4		
influence of environment	lov	tomediu	-	lo	w to medi	um	lo	w to media	um		



New Zealand Government



## Over years variability measured by standard deviation

Characteristic Year	Fruit weight			Fruit height			Fruit width		
	2011/12	2012/13	2013/14	2011/12	2012/13	2013/14	2011/12	2012/13	2013/14
Astee	26.6	25.2	46.8	3.9	4	5.8	2.5	3.5	6.4
Surkitt Cala	14.5	26.6	13.6	3.1	3.8	3.3	2.8	3.1	2.8
Cripps Fink	36.2	25.8	31	2.8	4	3.4	5.6	3.5	4.1
Delblush	15.1		21	3	3.5	4.4	2.1	3.4	2.6
Grenny Smith	18.9	24.3	27.3	3.5	3.9	3.1	2.7	2.8	3.5
Moneyerisp	17.8	25.2	22.3	3.7	2.8	3.3	1.8	3.5	2.9
Mariri Red	18.8	36.1	29.2	4.2	6	4.5	2.7	4.1	3.3
Pinova	16.4	31.4	24.7	4.1	3.4	2.7	3.6	13.3	3.5
Royal Cala	12	28.9	23.9	2.3	4.8	3.7	2.9	4.4	3.5
Sunnisc	27.4	18.2	20.8	4.2	3.5	3.1	4.1		4.6
CoxsOrange	22.5	31.4	31.2	2.7	3.4	4.1	4.8	3.8	4.5
influence of	very high			very low			medium		





### Over years variability measured by standard deviation

Characteristic	Fruit height/width ratio			Stalklength			Stalk cavity depth			
Year	2011/12	2012/13	2013/14	2011/12	2012/13	2013/14	2011/12	2012/13	2013/14	
Astec	0.03	0.05	0.06	2.4	3.3	2.7	5.4	2.8	2.5	
Surkitt Cala	0.03	0.04	0.04	3.8	4.5	2.9	1.9	1.8	1.5	
Cripps Pink	0.06	0.03	0.04	5.4	5.8	4.2	1.5	3	2.	
Delblush	0.03	0.04	0.05	2.5	2.5	3.6	1.9	2.1	2.1	
Granny Smith	0.04	0.03	0.04	2.1	2.6	3.6	1.7	2.1	1.1	
Honcyarisp	0.04	0.02	0.02	4.4	2.7	2.1	2.1	2.2	1.3	
Marini Rođ	0.06	0.06	0.05	2.8	2.8	3.5	1.5	2.7	2.1	
Pinova	0.04	1.6	0.03	3.3	4.6	5.4	1.8	1.9	2.5	
Royal Cala	0.04	0.05	0.04	3.9	3.9	5.1	1.5	2.4	2.1	
Sunrise	0.04	0.03	0.04	4	2.5	4.1	2.5	1.3	1.0	
Coxa Orango	0.05	0.04	0.03	3.4	3.5	3.7	1.5	17.2	1.5	
influence of environment		very low			lew			low to medium		



New Zealand Government



## Over years variability measured by standard deviation

Characteristic	Stalk cavity width			Eye basin depth			Eye basin width		
Year	2011/12 2	012/13	2013/14	2011/12	2012/13	2013/14	2011/12	2012/13	2013/14
Astee	2.7	3.2	3.3	1.1		1.8	2.7	2.7	2.6
Surkitt Cala	6.3	2.1	1.6	1.8	2.2	1.5	3	2.3	2.1
Cripps Fink	3.7	2.5	2.5	1.3	1.8	1.4	2.5	2	1.5
Delblush	1.6	2.7	1.8	1.6	1.8	1.7	1.7	2.7	1.3
Crenny Smith	2.3	2.4	2.6		1.9	1.1	2.3	1.8	2.1
Moneyerisp	2.1	2.4	2.3	1.7	1.5	1.4	1.8	3.2	2.1
Mariri Red	2.1	2.3	2.6	1.5	1.6	1.3	2.3	2.4	2.5
Pinova	1.8	1.8	2.4	1.5	1.9	0.97	1.7	2.4	2.1
Royal Gala	1.9	2.2	2.1	1.5	1.5	1.9	2.3	3.4	2.4
Sunnisc	2.4		2.3	2.8	1.5	1.6	2.8	1.9	2.5
Coxs Orange	3.1	3.1	3.1	1.4	1.9	1.2	2.4	2.1	2.4
Influence of environment	low to medium			lew			very low		



New Zealand Government