

TG/CAN_SAT(proj.6)
ORIGINAL: English

DATE: 2012-01-26

INTERNATIONAL UNION FOR THE PROTECTION OF NEW VARIETIES OF PLANTS GENEVA



HEMP

UPOV Code: CANNB SAT

Cannabis sativa L.

GUIDELINES

FOR THE CONDUCT OF TESTS

FOR DISTINCTNESS, UNIFORMITY AND STABILITY

prepared by an expert from the Netherlands

to be considered by the

Technical Committee at its forty-eighth session, to be held in Geneva from March 26 to 28, 2012

Alternative Names:*

Botanical name	English	French	German	Spanish
Cannabis sativa L.	Нетр	Chanvre	Hanf	Cáñamo

The purpose of these guidelines ("Test Guidelines") is to elaborate the principles contained in the General Introduction (document TG/1/3), and its associated TGP documents, into detailed practical guidance for the harmonized examination of distinctness, uniformity and stability (DUS) and, in particular, to identify appropriate characteristics for the examination of DUS and production of harmonized variety descriptions.

ASSOCIATED DOCUMENTS

These Test Guidelines should be read in conjunction with the General Introduction and its associated TGP documents.

^{*} These names were correct at the time of the introduction of these Test Guidelines but may be revised or updated. [Readers are advised to consult the UPOV Code, which can be found on the UPOV Website (www.upov.int), for the latest information.]

TG/CAN_SAT(proj.6) Hemp, 2012-01-26 - 2 -

<u>TA</u>	BLE OF CONTENTS	<u>PAGE</u>
1.	SUBJECT OF THESE TEST GUIDELINES	3
2.	MATERIAL REQUIRED	
3.	METHOD OF EXAMINATION	
٥.	3.1 Number of Growing Cycles	
	3.2 Testing Place	
	3.3 Conditions for Conducting the Examination	
	3.4 Test Design	
	3.5 Additional Tests	
4.	ASSESSMENT OF DISTINCTNESS, UNIFORMITY AND STABILITY	
	4.1 Distinctness	
	4.2 Uniformity	5
	4.3 Stability	
5.	GROUPING OF VARIETIES AND ORGANIZATION OF THE GROWING TRIAL	6
6.	INTRODUCTION TO THE TABLE OF CHARACTERISTICS	7
	6.1 Categories of Characteristics	7
	6.2 States of Expression and Corresponding Notes	
	6.3 Types of Expression	8
	6.4 Example Varieties	
	6.5 Legend	8
7.	TABLE OF CHARACTERISTICS/TABLEAU DES CARACTÈRES/MERKMALSTABELLE/TABLA DE CARACTERES	9
8.	EXPLANATIONS ON THE TABLE OF CHARACTERISTICS	15
	8.1 Explanations covering several characteristics	15
	8.2 Explanations for individual characteristics	15
	8.3 Growth stages for Hemp	18
9.	LITERATURE	20
10.	TECHNICAL QUESTIONNAIRE	21

1. Subject of these Test Guidelines

These Test Guidelines apply to all varieties of *Cannabis sativa* L.

2. Material Required

- 2.1 The competent authorities decide on the quantity and quality of the plant material required for testing the variety and when and where it is to be delivered. Applicants submitting material from a State other than that in which the testing takes place must ensure that all customs formalities and phytosanitary requirements are complied with.
- 2.2 The material is to be supplied in the form of seed or young, non-flowering plants in pots, of sufficient size and with sufficient development to express all the characteristics of the variety in the first growing cycle.
- 2.3 The minimum quantity of plant material, to be supplied by the applicant, should be:

Vegetatively propagated varieties: 50 young plants. Seed-propagated varieties: 500 grams of seed.

In the case of seed, the seed should meet the minimum requirements for germination, species and analytical purity, health and moisture content, specified by the competent authority.

- 2.4 The plant material supplied should be visibly healthy, not lacking in vigor, nor affected by any important pest or disease.
- 2.5 The plant material should not have undergone any treatment which would affect the expression of the characteristics of the variety, unless the competent authorities allow or request such treatment. If it has been treated, full details of the treatment must be given.

3. Method of Examination

3.1 Number of Growing Cycles

The minimum duration of tests should normally be two independent growing cycles.

3.2 Testing Place

Tests are normally conducted at one place. In the case of tests conducted at more than one place, guidance is provided in TGP/9 "Examining Distinctness".

3.3 Conditions for Conducting the Examination

3.3.1 The tests should be carried out under conditions ensuring satisfactory growth for the expression of the relevant characteristics of the variety and for the conduct of the examination.

3.3.2 The optimum stage of development for the assessment of each characteristic is indicated by a number in the second column of the Table of Characteristics. The stages of development denoted by each number are described in Chapter 8.

3.4 Test Design

- 3.4.1 In the case of seed-propagated varieties, each test should be designed to result in a total of at least 200 plants, which should be divided between at least 2 replicates.
- 3.4.2 In the case of vegetatively propagated varieties, each test should be designed to result in a total of at least 40 plants.
- 3.4.3 The design of the tests should be such that plants or parts of plants may be removed for measurement or counting without prejudice to the observations which must be made up to the end of the growing cycle.

3.5 Additional Tests

Additional tests, for examining relevant characteristics, may be established.

4. Assessment of Distinctness, Uniformity and Stability

4.1 Distinctness

4.1.1 General Recommendations

It is of particular importance for users of these Test Guidelines to consult the General Introduction prior to making decisions regarding distinctness. However, the following points are provided for elaboration or emphasis in these Test Guidelines.

4 1 2 Consistent Differences

The differences observed between varieties may be so clear that more than one growing cycle is not necessary. In addition, in some circumstances, the influence of the environment is not such that more than a single growing cycle is required to provide assurance that the differences observed between varieties are sufficiently consistent. One means of ensuring that a difference in a characteristic, observed in a growing trial, is sufficiently consistent is to examine the characteristic in at least two independent growing cycles.

4.1.3 Clear Differences

Determining whether a difference between two varieties is clear depends on many factors, and should consider, in particular, the type of expression of the characteristic being examined, i.e. whether it is expressed in a qualitative, quantitative, or pseudo-qualitative manner. Therefore, it is important that users of these Test Guidelines are familiar with the recommendations contained in the General Introduction prior to making decisions regarding distinctness.

4.1.4 Number of Plants / Parts of Plants to be Examined

Unless otherwise indicated, for the purposes of distinctness, all observations on single plants should be made on 20 plants or parts taken from each of 20 plants and any other observations made on all plants in the test, disregarding any off-type plants.

4.1.5 Method of Observation

The recommended method of observing the characteristic for the purposes of distinctness is indicated by the following key in the second column of the Table of Characteristics (see document TGP/9 "Examining Distinctness", Section 4 "Observation of characteristics"):

MG: single measurement of a group of plants or parts of plants

MS: measurement of a number of individual plants or parts of plants

VG: visual assessment by a single observation of a group of plants or parts of plants

VS: visual assessment by observation of individual plants or parts of plants

Type of observation: visual (V) or measurement (M)

"Visual" observation (V) is an observation made on the basis of the expert's judgment. For the purposes of this document, "visual" observation refers to the sensory observations of the experts and, therefore, also includes smell, taste and touch. Visual observation includes observations where the expert uses reference points (e.g. diagrams, example varieties, side-by-side comparison) or non-linear charts (e.g. color charts). Measurement (M) is an objective observation against a calibrated, linear scale e.g. using a ruler, weighing scales, colorimeter, dates, counts, etc.

Type of record: for a group of plants (G) or for single, individual plants (S)

For the purposes of distinctness, observations may be recorded as a single record for a group of plants or parts of plants (G), or may be recorded as records for a number of single, individual plants or parts of plants (S). In most cases, "G" provides a single record per variety and it is not possible or necessary to apply statistical methods in a plant-by-plant analysis for the assessment of distinctness.

In cases where more than one method of observing the characteristic is indicated in the Table of Characteristics (e.g. VG/MG), guidance on selecting an appropriate method is provided in document TGP/9, Section 4.2.

4.2 Uniformity

4.2.1 It is of particular importance for users of these Test Guidelines to consult the General Introduction prior to making decisions regarding uniformity. However, the following points are provided for elaboration or emphasis in these Test Guidelines:

- 4.2.2 Seed-propagated varieties: the assessment of uniformity of seed-propagated varieties should be according to the recommendations for cross-pollinated varieties in the General Introduction
- 4.2.3 Vegetatively propagated varieties: for the assessment of uniformity of vegetatively propagated varieties, a population standard of 1 % and an acceptance probability of at least 95 % should be applied. In the case of a sample size of 40 plants, 2 off-types are allowed.

4.3 Stability

- 4.3.1 In practice, it is not usual to perform tests of stability that produce results as certain as those of the testing of distinctness and uniformity. However, experience has demonstrated that, for many types of variety, when a variety has been shown to be uniform, it can also be considered to be stable.
- 4.3.2 Where appropriate, or in cases of doubt, stability may be further examined by testing a new seed or plant stock to ensure that it exhibits the same characteristics as those shown by the initial material supplied.

5. Grouping of Varieties and Organization of the Growing Trial

- 5.1 The selection of varieties of common knowledge to be grown in the trial with the candidate varieties and the way in which these varieties are divided into groups to facilitate the assessment of distinctness are aided by the use of grouping characteristics.
- 5.2 Grouping characteristics are those in which the documented states of expression, even where produced at different locations, can be used, either individually or in combination with other such characteristics: (a) to select varieties of common knowledge that can be excluded from the growing trial used for examination of distinctness; and (b) to organize the growing trial so that similar varieties are grouped together.

The following have been agreed as useful grouping characteristics:

- (a) Time of male flowering (characteristic 11)
- (b) Inflorescence: THC content (characteristic 13)
- (c) Plant: proportion of hermaphrodite plants (characteristic 14)
- (d) Plant: proportion of female plants (characteristic 15)
- (e) Plant: proportion of male plants (characteristic 16)
- (f) Plant: natural height (characteristic 17)
- 5.4 Guidance for the use of grouping characteristics, in the process of examining distinctness, is provided through the General Introduction and document TGP/9 "Examining Distinctness".

6. Introduction to the Table of Characteristics

6.1 Categories of Characteristics

6.1.1 Standard Test Guidelines Characteristics

Standard Test Guidelines characteristics are those which are approved by UPOV for examination of DUS and from which members of the Union can select those suitable for their particular circumstances.

6.1.2 Asterisked Characteristics

Asterisked characteristics (denoted by *) are those included in the Test Guidelines which are important for the international harmonization of variety descriptions and should always be examined for DUS and included in the variety description by all members of the Union, except when the state of expression of a preceding characteristic or regional environmental conditions render this inappropriate.

6.2 States of Expression and Corresponding Notes

- 6.2.1 States of expression are given for each characteristic to define the characteristic and to harmonize descriptions. Each state of expression is allocated a corresponding numerical note for ease of recording of data and for the production and exchange of the description.
- 6.2.2 In the case of qualitative and pseudo-qualitative characteristics (see Chapter 6.3), all relevant states of expression are presented in the characteristic. However, in the case of quantitative characteristics with 5 or more states, an abbreviated scale may be used to minimize the size of the Table of Characteristics. For example, in the case of a quantitative characteristic with 9 states, the presentation of states of expression in the Test Guidelines may be abbreviated as follows:

State	Note
small	3
medium	5
large	7

However, it should be noted that all of the following 9 states of expression exist to describe varieties and should be used as appropriate:

State	Note
very small	1
very small to small	2
small	3
small to medium	4
medium	5
medium to large	6
large	7
large to very large	8
very large	9

6.2.3 Further explanation of the presentation of states of expression and notes is provided in document TGP/7 "Development of Test Guidelines".

6.3 Types of Expression

An explanation of the types of expression of characteristics (qualitative, quantitative and pseudo-qualitative) is provided in the General Introduction.

6.4 Example Varieties

Where appropriate, example varieties are provided to clarify the states of expression of each characteristic.

6.5 Legend

(*) Asterisked characteristic – see Chapter 6.1.2

QL Qualitative characteristic – see Chapter 6.3 QN Quantitative characteristic – see Chapter 6.3 PQ Pseudo-qualitative characteristic – see Chapter 6.3

MG, MS, VG, VS – see Chapter 4.1.5

C Additional test in greenhouse

(a), (b) See Explanations on the Table of Characteristics in Chapter 8.1 (+) See Explanations on the Table of Characteristics in Chapter 8.2

0003, etc. Growth stage – see Chapter 8.3

TG/CAN_SAT(proj.6) Hemp/Chanvre/Hanf/Cáñamo, 2012-01-26 - 9 -

<u>Table of Characteristics/Tableau des caractères/Merkmalstabelle/Tabla de caracteres</u> 7.

		English	français	deutsch	español	Example Varieties/ Exemples/ Beispielssorten/ Variedades ejemplo	Note/ Nota
1. (+)	0003 VG	Cotyledon: shape	Cotylédon : forme	Keimblatt: Form	Cotiledón: forma		
QN	C	narrow obovate	obovale étroit	schmal verkehrt eiförmig	oboval estrecha	Fibrimon	1
		medium obovate	obovale moyen	mittel verkehrt eiförmig	oboval media	Epsilon 68	2
		broad obovate	obovale large	breit verkehrt eiförmig	oboval ancha	Futura 75	3
2.	0003 VG	Cotyledon: color	Cotylédon : couleur	Keimblatt: Farbe	Cotiledón: color		
PQ	C	yellow	jaune	gelb	amarillo	Chamaeleon	1
		light green	vert clair	hellgrün	verde claro	Fedora 17	2
		medium green	vert moyen	mittelgrün	verde medio	Ferimon	3
		dark green	vert foncé	dunkelgrün	verde oscuro	Dioica 88	4
3.		Hypocotyl: intensity of anthocyanin coloration	Hypocotyle: intensité de la pigmentation anthocyanique	Hypocotyl: Intensität der Anthocyanfärbung	Hipocotilo: intensidad de la pigmentación antociánica		
QN	C	weak	faible	gering	débil	Uso 31	3
		medium	moyenne	mittel	media	Dioica 88	5
		strong	forte	stark	fuere	KC Dora	7
4.		Plant: anthocyanin coloration of crown	Plante : pigmentation anthocyanique de la couronne	Pflanze: Anthocyanfärbung der Krone	Planta: pigmentación antociánica de la corona		
QN		absent or very weak	absente ou très faible	fehlend oder sehr gering	ausente o muy débil		1
		weak	faible	gering	débil	Felina 32	3
		medium	moyenne	mittel	media	Epsilon 68	5
		strong	forte	stark	fuerte	Finola	7

TG/CAN_SAT(proj.6) Hemp/Chanvre/Hanf/Cáñamo, 2012-01-26 - 10 -

		English	français	deutsch	español	Example Varieties/ Exemples/ Beispielssorten/ Variedades ejemplo	Note/ Nota
5.	VG	Leaf: intensity of green color	Feuille : intensité de la couleur verte	Blatt: Intensität der Grünfärbung	Hoja: intensidad del color verde		
QN	(a)	light	claire	hell	ligero	Chamaeleon	1
		medium	moyenne	mittel	medio	Fedora 17	2
		dark	foncée	dunkel	oscuro	Epsilon 68	3
6.	MS	Leaf: length of petiole	Feuille : longueur du pétiole	Blatt: Länge des Blattstiels	Hoja: longitud del pecíolo		
QN	(a)	short	court	kurz	corto	Santhica 27	1
	(b)	medium	moyen	mittel	medio	Fedora 17	2
		long	long	lang	largo	Ermes	3
7. (*)	VG	Leaf: anthocyanin coloration of petiole	Feuille: pigmentation anthocyanique du pétiole	Blatt: Anthocyanfärbung des Blattstiels	Hoja: pigmentación antociánica del pecíolo		
QN	(a)	absent or very weak	absente ou très faible	fehlend oder sehr gering	ausente o muy débil	Fibrol	1
	(b)	weak	faible	gering	débil	Ruby	2
		medium	moyenne	mittel	media	Dioica 88	3
		strong	forte	stark	fuerte	Epsilon 68	4
		very strong	très forte	sehr stark	muy fuerte	Finola	5
8. (*) (+)		Leaf: number of leaflets	Feuille : nombre de folioles	Blatt: Anzahl Blattfiedern	Hoja: número de folíolos		
QN	(a)	few	faible	gering	bajo	Ermes	1
	(b)	medium	moyen	mittel	medio	Epsilon 68	2
		many	élevé	groß	alto	Kompolti	3
9.	MS	Central leaflet: length	Foliole centrale : longueur	Mittlere Blattfieder: Länge	Folíolo central: longitud		
QN	(a)	short	courte	kurz	corto	Santhica 27	3
	(b)	medium	moyenne	mittel	medio	Epsilon 68	5
		long	longue	lang	largo	Kompolti	7

TG/CAN_SAT(proj.6) Hemp/Chanvre/Hanf/Cáñamo, 2012-01-26 - 11 -

		English	français	deutsch	español	Example Varieties/ Exemples/ Beispielssorten/ Variedades ejemplo	Note/ Nota
10.	MS	Central leaflet: width	Foliole centrale : largeur	Mittlere Blattfieder: Breite	Folíolo central: anchura		
QN	(a)	narrow	étroite	schmal	estrecho	Santhica 27	3
	(b)	medium	moyenne	mittel	medio	Dioica 88	5
		broad	large	breit	ancho	Kompolti	7
11. (*) (+)	MG	Time of male flowering	Époque de floraison mâle	Zeitpunkt der männlichen Blüte	Época de floración masculina		
QN		very early	très précoce	sehr früh	muy temprana	Finola	1
		early	précoce	früh	temprana	Santhica 27	3
		medium	moyenne	mittel	media	Dioica 88	5
		late	tardive	spät	tardía	Futura 75	7
		very late	très tardive	sehr spät	muy tardía	Kompolti	9
12.	2304	Inflorescence: anthocyanin coloration of male flowers	Inflorescence : pigmentation anthocyanique des fleurs mâles	Blütenstand: Anthocyanfärbung der männlichen Blüten	Inflorescencia: pigmentación antociánica de las flores masculinas		
QN		absent or very weak	nulle ou très faible	fehlend oder sehr gering	ausente o muy débil	Kompolti	1
		weak	faible	gering	débil	Beniko	3
		medium	moyenne	mittel	media	Uso 31	5
		strong	forte	stark	fuerte	Ermes	7
		very strong	très forte	sehr stark	muy fuerte	Finola	9
13. (*) (+)	MG	Inflorescence: THC content	Inflorescence : teneur en THC	Blütenstand: THC-Gehalt	Inflorescencia: contenido en THC		
QN		absent or very low	nulle ou très faible	fehlend oder sehr gering	ausente o muy bajo	Santhica 23	1
		medium	moyenne	mittel	medio	Uso 31	3
		very high	très élevée	sehr hoch	muy alto	Medisins	5

TG/CAN_SAT(proj.6) Hemp/Chanvre/Hanf/Cáñamo, 2012-01-26

- 1	1	
.	L	-

		English	français	deutsch	español	Example Varieties/ Exemples/ Beispielssorten/ Variedades ejemplo	Note/ Nota
14. (*) (+)	2202	Plant: proportion of hermaphrodite plants	Plante : proportion de plantes hermaphrodites	Planze: Anteil zwittriger Pflanzen	Planta: proporción de plantas hermafroditas		
QN		low	faible	gering	baja		1
		medium	moyenne	mittel	media		3
		high	élevée	hoch	alta		5
15. (*) (+)		Plant: proportion of female plants	Plante: proportion de plantes femelles	Planze: Anteil weiblicher Pflanzen	Planta: proporción de plantas femeninas		
QN		low	faible	gering	baja		1
		medium	moyenne	mittel	media		3
		high	élevée	hoch	alta		5
16. (*) (+)		Plant: proportion of male plants	Plante : proportion de plantes mâles	Planze: Anteil männlicher Pflanzen	Planta: proporción de plantas masculinas		
QN		low	faible	gering	baja		1
		medium	moyenne	mittel	media		3
		high	élevée	hoch	alta		5
17. (*) (+)		Plant: natural height	Plante : hauteur naturelle	Pflanze: natürliche Höhe	Planta: altura natural		
QN		short	basse	niedrig	baja	Finola	3
		medium	moyenne	mittel	media	Uso 31	5
		long	haute	hoch	alta	Ferimon	7

TG/CAN_SAT(proj.6) Hemp/Chanvre/Hanf/Cáñamo, 2012-01-26

4	1	
-	1 3	-

		English	français	deutsch	español	Example Varieties/ Exemples/ Beispielssorten/ Variedades ejemplo	Note/ Nota
18. (*)	2202 2302 VG	Main stem: color	Tige principale : couleur	Haupttrieb: Farbe	Tallo principal: color		
PQ	(c)	yellow	jaune	gelb	amarillo	Chamaeleon	1
		medium green	vert moyen	mittelgrün	verde medio	Epsilon 68	2
		dark green	vert foncé	dunkelgrün	verde oscuro	Kompolti	3
		purple	pourpre	purpurn	púrpura	Fibranova	4
19.		Main stem: length of internode	Tige principale : longueur de l'entre-nœud	Haupttrieb: Internodienlänge	Tallo: longitud del entrenudo		
QN	(c)	short	court	kurz	corto	Ferimon	3
		medium	moyen	mittel	medio	Uso 31	5
		long	long	lang	largo	KC Dora	7
20.		Main stem: thickness	Tige principale : épaisseur	Haupttrieb: Dicke	Tallo principal: grosor		
QN	(c)	thin	mince	dünn	delgado	Finola	1
		medium	moyenne	mittel	medio	Epsilon 68	2
		thick	épaisse	dick	grueso	Kompolti	3
21.		Main stem: depth of grooves	Tige principale : profondeur des cannelures	Haupttrieb: Tiefe der Furchen	Tallo principal: profundidad de los surcos		
QN	(c)	shallow	peu profondes	flach	poco profundos	Finola	1
		medium	moyennes	mittel	medios	Ferimon	2
		deep	profondes	tief	profundos	Dioica 88	3
22. (+)		Main stem: pith in cross-section	Tige principale : moelle en section transversale	Haupttrieb: Füllung im Querschnitt	Tallo principal: médula en sección transversal		
QN	(c)	absent or thin	absente ou fine	fehlend oder dünn	ausente o delgada	Ermes	1
		medium	moyenne	mittel	media	Santhica 27	2
		thick	épaisse	dick	gruesa	Chamaeleon	3

TG/CAN_SAT(proj.6) Hemp/Chanvre/Hanf/Cáñamo, 2012-01-26 - 14 -

		English	français	deutsch	español	Example Varieties/ Exemples/ Beispielssorten/ Variedades ejemplo	Note/ Nota
23.		Seed: 1,000 seed weight	Graine : poids de 1 000 graines	Samen: 1 000- Korngewicht	Semilla: peso de 1000 semillas		
QN		very low	très faible	sehr gering	muy bajo	Finola	1
		low	faible	gering	bajo	Chamaeleon	2
		medium	moyen	mittel	medio	Uso 31	3
		high	élevé	hoch	alto	Fedora 17	4
		very high	très élevé	sehr hoch	muy alto	Epsilon 68	5
24.	2205 2307 VG	Seed: color of testa	Graine : couleur des téguments	Samen: Farbe der Samenschale	Semilla: color del tegumento		
PQ		light grey	gris clair	hellgrau	gris ligero	Fibrol	1
		medium grey	gris moyen	mittelgrau	gris medio	Finola	2
		grey brown	brun gris	graubraun	marrón gris	Futura 75	3
		yellowish brown	brun jaunâtre	gelblichbraun	marrón amarillento	Santhica 27	4
		brown	bruns	braun	marrón	Ermes	5
25. (+)	2205 2307 VG	Seed: marbling	Graine: marbrure	Samen: Marmorierung	Semilla: veteado		
QN		weak	faible	gering	débil	Finola	1
		medium	moyenne	mittel	medio	Kompolti	2
		strong	forte	stark	fuerte	Futura 75	3

8. Explanations on the Table of Characteristics

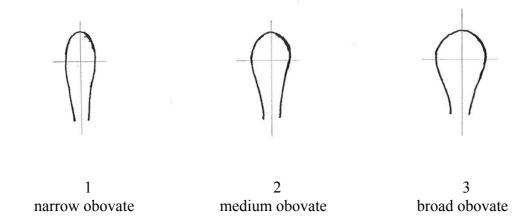
8.1 Explanations covering several characteristics

Characteristics containing the following key in the second column of the Table of Characteristics should be examined as indicated below:

- (a) Observations should be done in the period between the beginning of flowering (growth stage 2101, 2201 or 2301, whichever is earliest) and the beginning of seed maturity.
- (b) Observations should be done on the last opposite, fully expanded leaves
- (c) Observations should be done on the internode below the last opposite leaves of female and/or hermaphrodite plants only.

8.2 Explanations for individual characteristics

Ad. 1: Cotyledon: shape



Ad. 8: Leaf: number of leaflets

Few is less than 7 leaflets. Medium number of leaflets is 7 (predominant number of leaflets). Many is more than 7 leaflets.

Ad. 11: Time of male flowering

Monoecious varieties: 50 % of all plants with first male flower open. Other varieties: 50 % of all male plants with first male flower open.

First male flowers mostly appear from the axils of the leaves on the main stem. Male flowers usually appear about 2 weeks before the styles of female flowers are visible.

Ad. 13: Inflorescence: THC content

The method to determine the THC content is based on a quantitative determination of Δ^9 -tetrahydrocannabinol by gas chromatography after extraction with a suitable solvent.

Sampling

The sample (mixture of 20 plants) should be taken from the upper 30 cm of the main stem, containing the female inflorescence. Sampling should be carried out in the period from 20 days after the beginning of female flowering up to the end of flowering. The sample should be dried as soon as possible (within 48 hours) at a temperature below 60° C. Samples should be dried to a constant weight and to a moisture content of 8 - 13 %. After drying samples can be stored (without crushing) at below 25° C in a dark place.

Determination of THC content (see also Cole, 2003).

1. Preparation of the test sample

Remove stems and seeds over 2 mm in size from the dried samples.

Grind the dried samples to obtain a semi-fine powder (passing through a 1 mm mesh sieve).

The powder may be stored for 10 weeks at below 25° C in a dark dry place.

2. Reagents and extraction solution

Reagents

- Δ^9 -tetrahydrocannabinol, pure for chromatographic purposes.
- squalane, pure for chromatographic purposes, as an internal standard.

Extraction solution

- 35 mg of squalane per 100 ml hexane.

3. Extraction of Δ^9 -tetrahydrocannabinol

Weigh 100 mg of the powdered test sample, place in a centrifuge tube and add 5 ml of extraction solution containing the internal standard.

Place in an ultrasound bath and leave for 20 minutes. Centrifuge for 5 minutes at 3,000 r.p.m. and then remove the supernatant THC solution. Inject the solution into the chromatograph and carry out a quantitative analysis.

4. Gas chromatography

- (a) Apparatus
- gas chromatograph with a flame ionization detector and a split/splitless injector
- column allowing good separation of cannabinoids, for example a glass capillary column 25 m long and 0.22 mm in diameter impregnated with a 5 % non-polar phenyl-methyl-siloxane phase.
- (b) Calibration ranges

At least three points including points 0.04 and 0.50 mg/ml Δ^9 -THC in extraction solution.

(c) Experimental conditions

The following conditions are given as an example for the column referred to in a).

oven temperature 260° C injector temperature 300° C detector temperature 300° C

(d) Injection volume: 1 µl

Results

THC should be determined to two decimals in grams of Δ^9 -THC per 100 grams of analytical sample dried to constant weight. A tolerance of 0.03 g per 100 grams applies. The results are expressed in % dry weight.

Although varietal differences for THC content are consistent, absolute levels of THC content are sensitive to environmental variation. States of expression need to be calibrated by Example varieties.

Ad. 14, 15 and 16: Plant: proportion of hermaphrodite plants, female plants and male plants resp.

Cannabis sativa L. is dioecious by nature, containing approximately equal proportions of male and female plants. Hermaphrodite plants (male and female flowers on one plant) occasionally occur naturally but are specially created by breeding activity (Bócsa, 1998). Several intersexual forms exist and sex expression can be modified by environmental factors.

Hermaphrodite plants: plants with both male and female flowers

Female plants: plants with female flowers only Male plants: plants with male flowers only

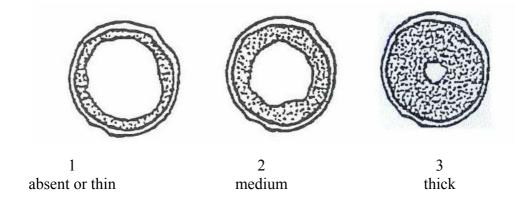
Proportion	Note	Ranges (percentage)
low	1	<= 5 %
low to medium	2	6-35 %
medium	3	36-65 %
medium to high	4	66-95 %
high	5	>= 96 %

Proportion should be based on at least 200 plants for seed propagated varieties and at least 40 plants for vegetatively propagated varieties (numbers are rounded to whole numbers).

Ad. 17: Plant: natural height


Natural height should be observed on female and/or hermaphrodite plants including inflorescence.

Ad. 22: Main stem: pith in cross-section



Ad. 25: Seed: marbling

Marbling of testa: black mosaic patterns.



8.3 Growth stages for Hemp

All characteristics should be recorded at the appropriate time for the plant concerned. Growth stages of hemp are recorded by a four-digit code describing the principal growth stages, depending on the sex of the plant followed by detailed developmental stages (Mediavilla, Vito *et al.*, 1998):

Principal growth stages

Four principal stages describe the life cycle of a plant and are coded by their first digit of the four-digit code.

First-digit of code	Definition
0	Germination and emergence
1	Vegetative stage
2	Flowering and seed formation
3	Senescence

Secondary growth stages

The secondary growth stages are described by the second digit, which indicates the sex of the plant, the third and fourth digits indicating the developmental stage of the plant.

Code	Definition	Remarks		
	on and emergence	Temans		
0000	Dry seed			
0003	Cotyledons unfolded			
Vegetative stage refers to main stem. Leaves are considered unfolded when leaflets are at least one cm long				
1002	1 st leaf pair	1 leaflet		
1004	2 nd leaf pair	3 leaflets		
1006	3 rd leaf pair	5 leaflets		
10xx	Last opposite leaf pair	$xx = 2$ times n^{th} leaf pair		
Flowering	and seed formation refers to the ma			
2000	GV point (i.e. induction of			
	flowering)	opposite to alternate. Distance between		
		petioles of alternate leaves at least 0.5 cm		
2001	Flower primordia	Sex nearly indistinguishable		
	Male Plant			
2100	Flower formation	First closed staminate flowers		
2101	Beginning of flowering	First opened staminate flowers		
2102	Flowering	50 % opened staminate flowers		
2103	End of flowering	95 % of staminate flowers opened or withered		
	Female Plant			
2200	Flower formation	First pistillate flowers		
		Bract with no styles		
2201	Beginning of flowering	Styles on first female flowers		
2202	Flowering	50 % of bracts formed		
2203	Beginning of seed maturity	First seeds hard		
2204	Seed maturity	50 % of seeds hard		
2205	End of seed maturity	95 % of seeds hard or shattered		
	Hermaphrodite plant			
2300	Female flower formation	First pistillate flowers		
		Perigonal bracts with no styles		
2301	Beginning of female flowering	First styles visible		
2302	Female flowering	50 % of bracts formed		
2303	Male flower formation	First closed staminate flowers		
2304	Male flowering	50 % opened staminate flowers		
2305	Beginning of seed maturity	First seeds hard		
2306	Seed maturity	50 % of seeds hard		
2307	End of seed maturity	95 % of seeds hard or shattered		
Senescence				
3001	Leaf dessication	Leaves dry		
3002	Stem dessication	Leaves dropped		
3003	Stem decomposition	Bast fibers free		

9. Literature

Bócsa, I., 1998: Genetic Improvement: Conventional Approaches. In: Advances in Hemp Research. Paolo Ranalli (Ed.). Haworth Food Products Press, New York. 272 pp.

Bredemann, G., 1922: Die Bestimmung des Fasergehaltes in Bastfaserpflanzen bei züchterischen Untersuchungen. Faserforschung 2. Leipzig: Hirzel Verlag. S. 239-258.

Clarke, R.C., 1998: Botany of the Genus *Cannabis*. In: Advances in Hemp Research. Paolo Ranalli (Ed.). Haworth Food Products Press, New York. 272 pp.

Cole, M.D., 2003. The analysis of controlled substances – a systematic approach. John Wiley and Sons Ltd., Chichester, UK. ISBN 0-471-49252-3.

Mediavilla, V., Jonquera, M., Schmid-Slembrouck, I., Soldati, A., 1998. Decimal code for growth stages of hemp (*Cannabis sativa* L.). Journal of the International Hemp Association 5(2): 67-72.

Meijer de, E., 1995: Fibre hemp cultivars : A survey of origin, ancestry, availability and brief agronomic characteristics. Journal of the International Hemp Association 2(2): 66-73

Meijer de, E., 1998: Cannabis Germplasm Resources. In: Advances in Hemp Research. Paolo Ranalli (Ed.). Haworth Food Products Press, New York. 272 pp.

10. <u>Technical Questionnaire</u>

TEC	HNICAL QUESTIONNAIRI	E	Page {x} of {y}	Reference Number:		
				Application date: (not to be filled in by the applicant)		
	TECHNICAL QUESTIONNAIRE to be completed in connection with an application for plant breeders' rights					
1.	Subject of the Technical Qu	esti	onnaire			
	1.1 Botanical name	Car	nnabis sativa L.			
	1.2 Common name	Hei	mp			
2.	Applicant					
	Name					
	Address					
	Telephone No.					
	Fax No.					
	E-mail address					
	Breeder (if different from ag	pli	cant)			
	L					
3.	Proposed denomination and	bre	eeder's reference			
	Proposed denomination (if available)					
	Breeder's reference					

TECHNICAL QUESTIONNAIRE	Page $\{x\}$ of $\{y\}$	Reference Number:

.1 Breedi	ng scheme	
Variet	y resulting from:	
4.1.1	Crossing	
	(a) controlled cross (please state parent varieties)	[]
(female p	arent x (m	ale parent
	(b) partially known cross (please state known parent var	[] [ety(ies))
(female p	arent x () ale parent
	(c) unknown cross	[]
4.1.2	Mutation (please state parent variety)	[]
4.1.3	Discovery and development (please state where and when discov	[] ered and how developed)
4.1.4	Other (please provide details)	[]
1 1 1 1 1 1 1 1		

 $^{^{\#}}$ Authorities may allow certain of this information to be provided in a confidential section of the Technical Questionnaire.

TECHNICAL QUESTIONS	NAIRE Page {x} of {y	Reference Number:	
4.2 Method of propagating	the variety		
4.2.1 Seed-propa	oated varieties		
	pollination	[]	
(b) Cross	s_nollination		

	(a)	Self-pollination	[]
	(b)	Cross-pollination (i) population (ii) synthetic variety	[]
	(c)	Other (please provide details)	[]
4.2.2	Vege	etatively propagated varieties	
	(a)	cuttings	[]
	(b)	in vitro propagation	[]
***************************************	(c)	other (state method)	
4.2.3	Othe	er ase provide details)	[]

TECHNICAL QUESTIONNAIRE	Page $\{x\}$ of $\{y\}$	Reference Number:

5. Characteristics of the variety to be indicated (the number in brackets refers to the corresponding characteristic in Test Guidelines; please mark the note which best corresponds).

		•	
	Characteristics	Example Varieties	Note
5.1 (11)	Time of male flowering		
	very early	Finola	1[]
	very early to early		2[]
	early	Santhica 27	3[]
	early to medium		4[]
	medium	Dioica 88	5[]
	medium to late		6[]
	late	Futura 75	7[]
	late to very late		8[]
	very late	Kompolti	9[]
5.2 (13)	Inflorescence: THC content		
	absent or very low	Santhica 23	1[]
	low		2[]
	medium	Uso 31	3[]
	high		4[]
	very high	Medisins	5[]

TECHNICAL QUESTIONNAIRE Page {x} of {y} Reference Number:

	Characteristics	Example Varieties	Note
5.3 (14)	Plant: proportion of hermaphrodite plants		
	low		1[]
	low to medium		2[]
	medium		3[]
	medium to high		4[]
	high		5[]
5.4 (15)	Plant: proportion of female plants		
	low		1[]
	low to medium		2[]
	medium		3[]
	medium to high		4[]
	high		5[]
5.5 (16)	Plant: proportion of male plants		
	low		1[]
	low to medium		2[]
	medium		3[]
	medium to high		4[]
	high		5[]

TECHNICAL QUESTIONNAIRE Page {x} of {y} Reference Number:

	Characteristics	Example Varieties	Note
5.6 (17)	Plant: natural height		
	very short		1[]
	very short to short		2[]
	short	Finola	3[]
	short to medium		4[]
	medium	Uso 31	5[]
	medium to long		6[]
	long	Ferimon	7[]
	long to very long		8[]
	very long		9[]

TECHNICAL QUESTIONNAIRE		Page $\{x\}$ of $\{y\}$		Reference Number:		
6. Similar varieties and differences from these varieties Please use the following table and box for comments to provide information on how your candidate variety differs from the variety (or varieties) which, to the best of your knowledge, is (or are) most similar. This information may help the examination authority to conduct its examination of distinctness in a more efficient way.						
examination of aistincti	iess in a more	e ejjicieni wo	ay.			
Denomination(s) of variety(ies) similar to your candidate variety which your candidate variety differs from the similar variety(ies)		candidate rs from the	Describe the expression of the characteristic(s) for the similar variety(ies)		Describe the expression of the characteristic(s) for your candidate variety	
Example	Plant: natural height		short		long	
Comments:						

TEC	HNICAL	QUESTIONNAIRE	Page {x} o	of {y}	Reference Number:		
[#] 7.	Additional information which may help in the examination of the variety						
7.1	In addition to the information provided in sections 5 and 6, are there any additional characteristics which may help to distinguish the variety?						
	Yes	[]	No []			
	(If yes, p	please provide details)					
7.2	Are there any special conditions for growing the variety or conducting the examination?						
	Yes	[]	No []]			
	(If yes, please provide details)						
7.3	Other in	formation					
	Main use						
	(a) (b) (c) (d)	oil seed pharmaceuticals	•		[] [] []		
8.	Authoriz	zation for release					
	(a) Does the variety require prior authorization for release under legislation concerning the protection of the environment, human and animal health?						
	Ye	es []	No	[]			
	(b) Has such authorization been obtained?						
	Ye	es []	No	[]			
	If the answer to (b) is yes, please attach a copy of the authorization.						

 $^{^{\#}}$ Authorities may allow certain of this information to be provided in a confidential section of the Technical Questionnaire.

TG/CAN_SAT(proj.6) Hemp, 2012-01-26 - 29 -

2.1 The expression of a characteristic or several characteristics of a variety may be affected by factors, such as pests and disease, chemical treatment (e.g. growth retardants or pesticides), effects of tissue culture, different rootstocks, scions taken from different growth phases of a ree, etc. 2.2 The plant material should not have undergone any treatment which would affect the expression of the characteristics of the variety, unless the competent authorities allow or request such treatment. If the plant material has undergone such treatment, full details of the reatment must be given. In this respect, please indicate below, to the best of your knowledge, f the plant material to be examined has been subjected to: (a) Microorganisms (e.g. virus, bacteria, phytoplasma) Yes [] No [] (b) Chemical treatment (e.g. growth retardant, pesticide) Yes [] No [] (c) Tissue culture Yes [] No [] (d) Other factors Yes [] No [] Please provide details for where you have indicated "yes". 2.3 Has the plant material to be examined been tested for the presence of virus or other bathogens? Yes [] (please provide details as specified by the Authority) No [] 10. I hereby declare that, to the best of my knowledge, the information provided in this	TECI	HNICAL	QUESTIONNAIRE	Page {x} of {y}	Reference N	Number:		
2.1 The expression of a characteristic or several characteristics of a variety may be affected by factors, such as pests and disease, chemical treatment (e.g. growth retardants or pesticides), effects of tissue culture, different rootstocks, scions taken from different growth phases of a ree, etc. 2.2 The plant material should not have undergone any treatment which would affect the expression of the characteristics of the variety, unless the competent authorities allow or request such treatment. If the plant material has undergone such treatment, full details of the reatment must be given. In this respect, please indicate below, to the best of your knowledge, f the plant material to be examined has been subjected to: (a) Microorganisms (e.g. virus, bacteria, phytoplasma) (b) Chemical treatment (e.g. growth retardant, pesticide) Yes [] No [] (c) Tissue culture Yes [] No [] (d) Other factors Yes [] No [] Please provide details for where you have indicated "yes". 2.3 Has the plant material to be examined been tested for the presence of virus or other bathogens? Yes [] (please provide details as specified by the Authority) No [] 10. I hereby declare that, to the best of my knowledge, the information provided in this form is correct: Applicant's name								
oy factors, such as pests and disease, chemical treatment (e.g. growth retardants or pesticides), effects of tissue culture, different rootstocks, scions taken from different growth phases of a ree, etc. 2.2 The plant material should not have undergone any treatment which would affect the expression of the characteristics of the variety, unless the competent authorities allow or request such treatment. If the plant material has undergone such treatment, full details of the reatment must be given. In this respect, please indicate below, to the best of your knowledge, f the plant material to be examined has been subjected to: (a) Microorganisms (e.g. virus, bacteria, phytoplasma) (b) Chemical treatment (e.g. growth retardant, pesticide) (c) Tissue culture (d) Other factors Yes [] No [] Please provide details for where you have indicated "yes". 2.3 Has the plant material to be examined been tested for the presence of virus or other bathogens? Yes [] (please provide details as specified by the Authority) No [] 10. I hereby declare that, to the best of my knowledge, the information provided in this form is correct: Applicant's name	9.	Information on plant material to be examined or submitted for examination.						
expression of the characteristics of the variety, unless the competent authorities allow or request such treatment. If the plant material has undergone such treatment, full details of the reatment must be given. In this respect, please indicate below, to the best of your knowledge, in the plant material to be examined has been subjected to: (a) Microorganisms (e.g. virus, bacteria, phytoplasma) (b) Chemical treatment (e.g. growth retardant, pesticide) (c) Tissue culture (d) Other factors Please provide details for where you have indicated "yes". 23. Has the plant material to be examined been tested for the presence of virus or other pathogens? Yes [] (please provide details as specified by the Authority) No [] 10. I hereby declare that, to the best of my knowledge, the information provided in this form is correct: Applicant's name	effect	9.1 The expression of a characteristic or several characteristics of a variety may be affected by factors, such as pests and disease, chemical treatment (e.g. growth retardants or pesticides), effects of tissue culture, different rootstocks, scions taken from different growth phases of a cree, etc.						
(b) Chemical treatment (e.g. growth retardant, pesticide) (c) Tissue culture (d) Other factors Please provide details for where you have indicated "yes". 2.3 Has the plant material to be examined been tested for the presence of virus or other pathogens? Yes [] (please provide details as specified by the Authority) No [] 10. I hereby declare that, to the best of my knowledge, the information provided in this form is correct: Applicant's name	2.2 The plant material should not have undergone any treatment which would affect the expression of the characteristics of the variety, unless the competent authorities allow or request such treatment. If the plant material has undergone such treatment, full details of the treatment must be given. In this respect, please indicate below, to the best of your knowledge, if the plant material to be examined has been subjected to:							
(c) Tissue culture (d) Other factors Yes [] No [] Please provide details for where you have indicated "yes". 2.3 Has the plant material to be examined been tested for the presence of virus or other bathogens? Yes [] (please provide details as specified by the Authority) No [] 10. I hereby declare that, to the best of my knowledge, the information provided in this form is correct: Applicant's name		(a) M	icroorganisms (e.g. vir	rus, bacteria, phytoplas	sma)	Yes []	No []	
(d) Other factors Yes [] No [] Please provide details for where you have indicated "yes".		(b) Ch	nemical treatment (e.g.	growth retardant, pes	ticide)	Yes []	No []	
Please provide details for where you have indicated "yes". 2.3 Has the plant material to be examined been tested for the presence of virus or other bathogens? Yes [] (please provide details as specified by the Authority) No [] 10. I hereby declare that, to the best of my knowledge, the information provided in this form is correct: Applicant's name		(c) Ti	ssue culture			Yes []	No []	
P.3 Has the plant material to be examined been tested for the presence of virus or other bathogens? Yes [] (please provide details as specified by the Authority) No [] 10. I hereby declare that, to the best of my knowledge, the information provided in this form is correct: Applicant's name		(d) Ot	ther factors			Yes []	No []	
Yes [] (please provide details as specified by the Authority) No [] 10. I hereby declare that, to the best of my knowledge, the information provided in this form is correct: Applicant's name		Please provide details for where you have indicated "yes".						
Yes [] (please provide details as specified by the Authority) No [] 10. I hereby declare that, to the best of my knowledge, the information provided in this form is correct: Applicant's name								
(please provide details as specified by the Authority) No [] 10. I hereby declare that, to the best of my knowledge, the information provided in this form is correct: Applicant's name	9.3 Has the plant material to be examined been tested for the presence of virus or other pathogens?							
No [] 10. I hereby declare that, to the best of my knowledge, the information provided in this form is correct: Applicant's name		Yes	[]					
10. I hereby declare that, to the best of my knowledge, the information provided in this form is correct: Applicant's name	(please provide details as specified by the Authority)							
Form is correct: Applicant's name		No	[]					
	10. I hereby declare that, to the best of my knowledge, the information provided in this form is correct:							
Signature Date		Applicant's name						
		Signatur	е		Date			